WEST SENECA CENTRAL SCHOOL DISTRICT, NEW YORK

Basic Financial Statements, Required Supplementary Information, Supplementary Information and Federal Awards Information for the Year Ended June 30, 2018 and Independent Auditors' Reports

WEST SENECA CENTRAL SCHOOL DISTRICT, NEW YORK Table of Contents

Year Ended June 30, 2018

	Page
Independent Auditors' Report	1
Management's Discussion and Analysis	4
Basic Financial Statements:	
Government-wide Financial Statements:	
Statement of Net Position	12
Statement of Activities	13
Fund Financial Statements:	
Balance Sheet—Governmental Funds	14
Reconciliation of the Balance Sheet—Governmental Funds to the Government-wide Statement of Net Position	15
Statement of Revenues, Expenditures and Changes in Fund Balances—Governmental Funds	16
Reconciliation of the Statement of Revenues, Expenditures and Changes in Fund Balances—Governmental Funds to the Government-wide Statement of Activities	17
Statement of Net Position—Fiduciary Funds	18
Statement of Changes in Net Position—Fiduciary Funds	19
Notes to the Financial Statements	20
Required Supplementary Information:	
Schedule of the District's Proportionate Share of the Net Pension Liability (Asset)—Teachers' Retirement System	43
Schedule of the District's Contributions—Teachers' Retirement System	44
Schedule of the District's Proportionate Share of the Net Pension Liability—Employees' Retirement System	45
Schedule of the District's Contributions—Employees' Retirement System	46
Schedule of Revenues, Expenditures, and Changes in Fund Balance— Budget (Non-GAAP Basis) and Actual—General Fund	47
Note to the Required Supplementary Information	49
	(continued)

WEST SENECA CENTRAL SCHOOL DISTRICT, NEW YORK Table of Contents

Year Ended June 30, 2018

	(concluded)
Supplementary Information:	
Schedule of Change from Adopted Budget to Final Budget and the Real Property Tax Limit—General Fund	50
Schedule of Capital Projects Expenditures	51
Net Investment in Capital Assets	52
Federal Awards Information:	
Schedule of Expenditures of Federal Awards	53
Notes to the Schedule of Expenditures of Federal Awards	54
Independent Auditors' Report on Internal Control Over Financial Reporting and on Compliance and Other Matters Based on an Audit of Financial Statements Performed in Accordance with Government Auditing Standards	55
Independent Auditors' Report on Compliance for Each Major Federal Program and Report on Internal Control Over Compliance in Accordance with Uniform Guidance	57
Schedule of Findings and Questioned Costs	59
Summary Schedule of Prior Year Audit Findings and Corrective Action Plan	61

Drescher & Malecki LLP

3083 William Street, Suite 5 Buffalo, New York 14227 Telephone: 716.565.2299

Fax: 716.565.2201



Certified Public Accountants

INDEPENDENT AUDITORS' REPORT

The Board of Education West Seneca Central School District, New York

Report on the Financial Statements

We have audited the accompanying financial statements of the governmental activities, each major fund, and the aggregate remaining fund information of the West Seneca Central School District, New York (the "District"), as of and for the year ended June 30, 2018, and the related notes to the financial statements, which collectively comprise the District's basic financial statements as listed in the table of contents.

Management's Responsibility for the Financial Statements

The District's management is responsible for the preparation and fair presentation of these financial statements in accordance with accounting principles generally accepted in the United States of America; this includes the design, implementation, and maintenance of internal control relevant to the preparation and fair presentation of financial statements that are free from material misstatement, whether due to fraud or error.

Auditor's Responsibility

Our responsibility is to express opinions on these financial statements based on our audit. We conducted our audit in accordance with auditing standards generally accepted in the United States of America and the standards applicable to financial audits contained in *Government Auditing Standards*, issued by the Comptroller General of the United States. Those standards require that we plan and perform the audit to obtain reasonable assurance about whether the financial statements are free from material misstatement.

An audit involves performing procedures to obtain audit evidence about the amounts and disclosures in the financial statements. The procedures selected depend on the auditor's judgment, including the assessment of the risks of material misstatement of the financial statements, whether due to fraud or error. In making those risk assessments, the auditor considers internal control relevant to the entity's preparation and fair presentation of the financial statements in order to design audit procedures that are appropriate in the circumstances, but not for the purpose of expressing an opinion on the effectiveness of the entity's internal control. Accordingly, we express no such opinion. An audit also includes evaluating the appropriateness of accounting policies used and the reasonableness of significant accounting estimates made by management, as well as evaluating the overall presentation of the financial statements.

We believe that the audit evidence we have obtained is sufficient and appropriate to provide a basis for our audit opinions.

Opinions

In our opinion, the financial statements referred to above present fairly, in all material respects, the respective financial position of the governmental activities, each major fund, and the aggregate remaining fund information of the District, as of June 30, 2018, and the respective changes in financial position thereof for the year then ended in accordance with accounting principles generally accepted in the United States of America.

Other Matters

Required Supplementary Information

Accounting principles generally accepted in the United States of America require that the Management's Discussion and Analysis and other Required Supplementary Information, as listed in the table of contents, be presented to supplement the basic financial statements. Such information, although not a part of the basic financial statements, is required by the Governmental Accounting Standards Board, who considers it to be an essential part of financial reporting for placing the basic financial statements in an appropriate operational, economic, or historical context. We have applied certain limited procedures to the required supplementary information in accordance with auditing standards generally accepted in the United States of America, which consisted of inquires of management about the methods of preparing the information and comparing the information for consistency with management's responses to our inquires, the basic financial statements, and other knowledge we obtained during our audit of the basic financial statements. We do not express an opinion or provide any assurance on the information because the limited procedures do not provide us with sufficient evidence to express an opinion or provide any assurance.

Other Information

Our audit was conducted for the purpose of forming opinions on the financial statements that collectively comprise the District's basic financial statements. The Supplementary Information, as listed in the table of contents, and the Schedule of Expenditures of Federal Awards, as required by the audit requirements of Title 2 U.S. Code of Federal Regulations (CFR) Part 200, *Uniform Administrative Requirements, Cost Principles, and Audit Requirements for Federal Awards* ("Uniform Guidance"), are presented for purposes of additional analysis and are not a required part of the basic financial statements.

The Supplementary Information, as listed in the table of contents, and the Schedule of Expenditures of Federal Awards are the responsibility of management and were derived from and relate directly to the underlying accounting and other records used to prepare the basic financial statements. Such information has been subjected to the auditing procedures applied in the audit of the basic financial statements and certain additional procedures, including comparing and reconciling such information directly to the underlying accounting and other records used to prepare the basic financial statements or to the basic financial statements themselves, and other additional procedures in accordance with auditing standards generally accepted in the United States of America. In our opinion, the Supplementary Information, as listed in the table of contents, and the Schedule of Expenditures of Federal Awards are fairly stated in all material respects in relation to the basic financial statements as a whole.

Other Reporting Required by Government Auditing Standards

In accordance with *Government Auditing Standards*, we have also issued our report dated October 9, 2018 on our consideration of the District's internal control over financial reporting and on our tests of its compliance with certain provisions of laws, regulations, contracts, and grant agreements, and other matters. The purpose of that report is solely to describe the scope of our testing of internal control over financial reporting and compliance and the results of that testing, and not to provide an opinion on the effectiveness of the District's internal control over financial reporting or on compliance. That report is an integral part of an audit performed in accordance with *Government Auditing Standards* in considering the District's internal control over financial reporting and compliance.

Drescher & Malecki LLP October 9, 2018

WEST SENECA CENTRAL SCHOOL DISTRICT, NEW YORK

Management's Discussion and Analysis Year Ended June 30, 2018

As management of the West Seneca Central School District, New York (the "District"), we offer readers of the District's financial statements this narrative overview and analysis of the financial activities of the District for the fiscal year ended June 30, 2018. This document should be read in conjunction with the additional information that we have furnished in the District's financial statements, which follow this narrative.

Financial Highlights

- The assets and deferred outflows of resources of the District exceeded its liabilities and deferred inflows of liabilities at June 30, 2018 by \$80,363,533 (net position). This consists of \$50,146,629 net investment in capital assets, \$14,171,553 restricted for specific purposes and unrestricted net position of \$16,045,351.
- The District's net position increased by \$10,254,603 during the year ended June 30, 2018.
- At the close of the current fiscal year, the District's governmental funds reported combined ending fund balances of \$21,451,025 an increase of \$5,958,473 in comparison with prior year's fund balance of \$15,492,552.
- At the end of the current fiscal year, *unassigned fund balance* for the General Fund was \$4,832,685, or approximately 4.3 percent of total General Fund expenditures and transfers out. This total amount is *available for spending* at the District's discretion and constitutes approximately 22.9 percent of the General Fund's total fund balance of \$21,073,472 at June 30, 2018.
- The District's total bond indebtedness decreased by \$4,155,000 as a result of scheduled principal payments.

Overview of the Financial Statements

The discussion and analysis provided here are intended to serve as an introduction to the District's basic financial statements. The District's basic financial statements comprise of three components: 1) government-wide financial statements, 2) fund financial statements, and 3) notes to the financial statements. This report also contains other supplementary information in additions to the basic financial statements themselves.

Government-wide financial statements—The government-wide financial statements are designed to provide readers with a broad overview of the District's finances, in a manner similar to a private-sector business.

The *statement of net position* presents information on all of the District's assets, liabilities, and deferred inflows/outflows of resources, with the difference reported as *net position*. Over time, increases or decreases in net position may serve as a useful indicator of whether the financial position of the District is improving or deteriorating.

The *statement of activities* presents information showing how the District's net position changed during the most recent fiscal year. All changes in net position are reported as soon as the underlying event giving rise to the change occurs, *regardless of the timing of related cash flows*. Thus, revenues and expenses are reported in this statement for some items that will result in cash flows in future fiscal periods (e.g., earned but unused vacation leave).

Both of the government-wide financial statements distinguish functions of the District that are principally supported by taxes and intergovernmental revenues (*governmental activities*) from other functions that are intended to recover all or a significant portion of their costs through user fees and charges (*business-type activities*). The governmental activities of the District include general support, instruction, pupil transportation, school food service operations, and interest and other fiscal charges. The District does not engage in any business-type activities.

The government-wide financial statements can be found on pages 12-13 of this report.

Fund financial statements—A *fund* is a grouping of related accounts that is used to maintain control over resources that have been segregated for specific activities or objectives. The District, like other state and local governments, uses fund accounting to ensure and demonstrate compliance with finance-related legal requirements. All of the funds of the District can be divided into two categories: governmental funds and fiduciary funds.

Governmental funds—Governmental funds are used to account for essentially the same functions reported as governmental activities in the government-wide financial statements. However, unlike the government-wide financial statements, governmental fund financial statements focus on near-term inflows and outflows of spendable resources, as well as on balances of spendable resources available at the end of the fiscal year. Such information may be useful in evaluating a government's near-term financing requirements.

Because the focus of governmental funds is narrower than that of the government-wide financial statements, it is useful to compare the information presented for *governmental funds* with similar information presented for *governmental activities* in the government-wide financial statements. By doing so, readers may better understand the long-term impact of the government's near-term financing decisions. Both the governmental fund balance sheet and the governmental fund statement of revenues, expenditures, and changes in fund balances provide a reconciliation to facilitate this comparison between *governmental funds* and *governmental activities*.

The District maintains five individual governmental funds. Information is presented separately in the governmental fund balance sheet and in the governmental funds' statement of revenues, expenditures, and changes in fund balances for the General Fund, Special Aid Fund, School Lunch Fund, and Capital Projects Fund, all of which are considered to be major funds.

The basic governmental fund financial statements can be found on pages 14-17 of this report.

Fiduciary funds—Fiduciary funds are used to account for resources held for the benefit of parties outside the District. Fiduciary funds are *not* reflected in the government-wide financial statements because the resources of those funds are *not* available to support District's own programs. The District is responsible for ensuring that the assets reported in these funds are used for their intended purpose. The District maintains two fiduciary funds, the Private Purpose Trust Fund and the Agency Fund.

The fiduciary fund financial statements can be found on pages 18-19 of this report.

Notes to the financial statements—The notes provide additional information that is essential to a full understanding of the data provided in the government-wide and fund financial statements. The notes to the financial statements can be found on pages 20-42 of this report.

Other information—In addition to the basic financial statements and accompanying notes, this report also presents *required supplementary information* concerning the District's net pension liability/(asset) and the District's budgetary comparison for the General Fund. Required Supplementary Information and a related note to the required supplementary information can be found pages 43-49 of this report.

Other supplementary information is presented immediately following the Required Supplementary Information in the Supplementary Information section of this report on pages 50-52.

The Federal Awards Information section presents the District's Schedule of Expenditures of Federal Awards. This section can be found on pages 53-61 of this report.

Government-wide Financial Analysis

As noted earlier, net position over time may serve as useful indicator of a government's financial position. In the case of the District, assets and deferred outflows of resources exceeded liabilities and deferred inflows of resources by \$80,363,533 at June 30, 2018 as compared to \$70,108,930 at the close of the fiscal year ended June 30, 2017.

Table 1, shown below, presents a condensed statement of net position compared to the prior year.

Table 1—Condensed Statements of Net Position

	June 30,				
	2018	2017			
Current assets	\$ 29,152,284	\$ 23,581,012			
Noncurrent assets	79,396,359	79,492,633			
Total assets	108,548,643	103,073,645			
Deferred outflows of resources	35,053,479	35,122,814			
Current liabilities	7,427,466	7,828,050			
Noncurrent liabilities	44,601,620	58,335,770			
Total liabilities	52,029,086	66,163,820			
Deferred inflows of resources	11,209,503	1,923,709			
Net investment in capital assets	50,146,629	47,500,321			
Restricted	14,171,553	10,231,674			
Unrestricted	16,045,351	12,376,935			
Total net position	\$ 80,363,533	\$ 70,108,930			

The largest portion of the District's net position, \$50,146,629, reflects its investment in capital assets (e.g. land, buildings, improvements and equipment), less any related outstanding debt used to acquire those assets. The District uses these capital assets to provide a variety of services to students. Accordingly, these assets are not available for future spending. Although the District's investment in capital assets is reported net of related debt, it should be noted that the resources to repay this debt must be provided from other sources, since the capital assets themselves cannot be used to liquidate these liabilities.

An additional portion of the District's net position, \$14,171,553, represents resources that are subject to external restrictions imposed by creditors, grantors, contributors, or laws and regulations of other governments and restrictions imposed by law through constitutional provisions or enabling legislation.

Unrestricted net position, \$16,045,351, represents resources that may be used to meet the District's ongoing operations.

Table 2, as presented below, shows the changes in net position for the years ended June 30, 2018 and June 30, 2017.

Table 2—Condensed Statements of Changes in Net Position

	Governmental Activities					
		Year Ende	ed Ju	ine 30,		
		2017				
Program revenues:						
Charges for services	\$	1,786,893	\$	1,863,796		
Operating grants and contributions		8,406,650		7,911,356		
General revenues		114,534,129		112,269,633		
Total revenues		124,727,672		122,044,785		
Program expenses		114,473,069		111,189,819		
Change in net position		10,254,603		10,854,966		
Net position - beginning		70,108,930	_	59,253,964		
Net position - ending	\$	80,363,533	\$	70,108,930		

Overall revenues increased by 2.2 percent from the prior year, due primarily to increases in real property taxes and unrestricted state aid. The amount of real property taxes and items and basic formula state aid increased \$1,046,290 and \$1,338,252, respectively, from the year ended June 30, 2017.

Total expenses increased by 3.0 percent from the year ended June 30, 2017, as a result of incremental increases in costs to provide instruction.

A summary of sources of revenues for the years ended June 30, 2018 and June 30, 2017 is presented below in Table 3:

Table 3—Summary of Sources of Revenues

	Year ended June 30,			Increase/(Decrease)				
		2018		2017		Dollars	Percent	
Charges for services	\$	1,786,893	\$	1,863,796	\$	(76,903)	(4.1)	
Operating grants and contributions		8,406,650		7,911,356		495,294	6.3	
Real property taxes and other tax items		60,560,563		59,514,273		1,046,290	1.8	
Non-property tax items		7,538,584		7,274,853		263,731	3.6	
Use of money and property		410,830		298,665		112,165	37.6	
Sale of property and compensation for loss		4,370		15,800		(11,430)	(72.3)	
Miscellaneous		435,894		832,201		(396,307)	(47.6)	
State sources—unrestricted		45,583,888		44,333,841		1,250,047	2.8	
Total revenues	\$	124,727,672	\$	122,044,785	\$	2,682,887	2.2	

The most significant sources of revenue for the year ended June 30, 2018 were real property taxes and other tax items of \$60,560,563, or 48.5 percent of total revenues, and unrestricted State sources of \$45,583,888, or 36.5 percent of total revenues. Similarly, for the year ended June 30, 2017, the largest sources of revenue were real property taxes and other tax items of \$59,514,273, or 48.8 percent of total revenues, and unrestricted State sources of \$44,333,841, or 36.3 percent of total revenues.

A summary of program expenses for the years ended June 30, 2018 and June 30, 2017 is presented below in Table 4:

Table 4—Summary of Program Expenses:

	Year Ended June 30,			Increase/(decrease)			
		2018	2018 2017		Dollars		Percent
General support	\$	15,224,542	\$	15,185,711	\$	38,831	0.3
Instruction		89,688,397		86,548,510		3,139,887	3.6
Pupil transportation		7,964,781		7,671,052		293,729	3.8
School food service		723,317		729,737		(6,420)	(0.9)
Interest and other fiscal charges		872,032		1,054,809		(182,777)	(17.3)
Total program expenses	\$	114,473,069	\$	111,189,819	\$	3,283,250	3.0

The most significant expense items for the year ended June 30, 2018 were instruction of \$89,688,397, or 78.3 percent of total expenses, general support of \$15,224,542, or 13.3 percent of total expenses, and pupil transportation of \$7,964,781, or 7.0 percent of total expenditures. Similarly, for the year ended June 30, 2017, the most significant expense items were instruction of \$86,548,510, or 77.8 percent of total expenses, general support of \$15,185,711, or 13.7 percent of total expenses, and pupil transportation of \$7,671,052, or 6.9 percent of total expenditures.

Financial Analysis of the Governmental Funds

As noted earlier, the District uses fund accounting to ensure and demonstrate compliance with finance-related legal requirements.

Governmental funds—The focus of the District's governmental funds is to provide information on near-term inflows, outflows, and balances of spendable resources. Such information is useful in assessing the District's financing requirements. In particular, unassigned fund balance may serve as a useful measure of a government's net resources available for discretionary use as they represent the portion of fund balance which has not yet been limited to use for a particular purpose by an external party, the District itself, or a group or individual that has been delegated authority to assign resources for use for particular purposes by the Board of Education.

At June 30, 2018, the District's governmental funds reported combined ending fund balances of \$21,451,025, an increase of \$5,958,473 from the prior year. Approximately 23.3 percent of this amount, \$4,832,685, constitutes *unassigned fund balance*, which is available for spending at the District's discretion. The remainder of fund balance is either *nonspendable*, *restricted*, or *assigned* to indicate that it is: (1) not in spendable form, \$339,880, (2) restricted for particular purposes, \$14,171,553, or (3) assigned for particular purposes, \$2,106,907.

The General Fund is the chief operating fund of the District. At the end of the current fiscal year, unassigned fund balance of the General Fund was \$4,832,685, while the total fund balance increased to \$21,073,472. As a measure of the General Fund's liquidity, it may be useful to compare both the unassigned fund balance and total fund balance to total General Fund expenditures and transfers out. Unassigned fund balance represents approximately 4.3 percent of total General Fund expenditures and transfers out, while total fund balance represents approximately 18.8 percent of that same amount.

The total fund balance of the District's General Fund increased by \$5,804,864 during the current fiscal year. During the annual budget process, the District anticipated utilizing \$685,743 of fund balance (this included funds appropriated from reserved fund balance of \$577,093 and the re-appropriation of prior year's encumbrances of \$108,650). As a result of spending less than anticipated, the District's fund balance ended \$6,490,607 higher than anticipated.

The Special Aid Fund maintains funds that are received by the State and Federal governments. Total revenues totaled \$4,699,092 and were comprised of State, Federal and local sources. Expenditures totaled \$4,920,995 and were mostly used towards the instruction and transportation of students. The difference between revenues and expenditures is subsidized by a transfer from the General Fund.

The School Lunch Fund fund balance increased \$153,609, which resulted in a fund balance of \$377,553 at June 30, 2018. The School Lunch Fund had transfers in from the General Fund of \$200,000 to finance operations.

At June 30, 2018, the District's Capital Projects Fund fund balance remained the same. During the year the Capital Projects fund had transfers in from the General Fund to finance \$99,996 of capital outlay.

General Fund Budgetary Highlights

The District's General Fund budget generally contains budget amendments during the year. The budget is allowed to be amended upward (increased) for prior year's encumbrances since the funds were allocated under the previous year's budget, and the District has appropriately assigned an equal amount of fund balance at year-end for this purpose. A summary of revisions from adopted budget to final budget is presented on the below in Table 5.

Table 5—General Fund Budget

Adopted budget, 2017-2018	\$ 116,804,058
Add: Prior year's encumbrances	108,650
Original budget, 2017-2018	116,912,708
Voter approved purchase of buses	577,093
Final budget, 2017-2018	\$ 117,489,801

More detailed information about the District's General Fund budget is presented in the Schedule of Revenues, Expenditures, and Changes in Fund Balance—Budget (Non-GAAP Basis) and Actual—General Fund within the Required Supplementary Information section of this report.

Capital Assets and Debt Administration

Capital assets—The District's investment in capital assets for its governmental activities as of June 30, 2018, amounted to \$77,209,948 (net of accumulated depreciation). This investment in capital assets includes land, construction in progress, land improvements, buildings and improvements, and equipment. All depreciable capital assets were depreciated from acquisition date to the end of the current year as outlined in the District's capital asset policy.

Capital assets, net of depreciation for the governmental activities at the years ended June 30, 2018 and June 30, 2017 are presented below in Table 6:

Table 6—Summary of Capital Assets (Net of Accumulated Depreciation)

	June 30,					
		2018		2017		
Land	\$	372,855	\$	372,855		
Land improvements		460,874		575,437		
Buildings and building improvements		72,946,566		75,319,266		
Equipment		3,429,653		3,225,075		
Total	\$	77,209,948	\$	79,492,633		

Additional information on the District's capital assets can be found in Note 4 to the financial statements.

Long-term liabilities—At June 30, 2018, the District had serial bonds outstanding of \$25,200,000, as compared to \$29,355,000 in the prior year. During the year ended June 30, 2018, the District made scheduled principal payments of \$4,155,000.

A summary of the District's long-term liabilities at June 30, 2018 and June 30, 2017 is presented below in Table 7.

Table 7—Summary of Long-Term Liabilities

	June 30,		
	2018	2017	
Serial bonds	\$ 25,200,000	\$ 29,355,000	
Premium on serial bonds	1,965,362	2,432,415	
Bonds payable, net	27,165,362	31,787,415	
Energy performance contract	101,526	495,710	
Retirement system payable	4,055,731	4,810,058	
Ingergovernmental payables	75,473	11,594	
Compensated absences	9,927,731	12,082,582	
Workers' compensation	1,692,181	1,321,159	
Net pension liability	1,583,616	7,827,252	
	\$ 44,601,620	\$ 58,335,770	

Additional information on the District's long-term liabilities can be found in Note 8 to the financial statements.

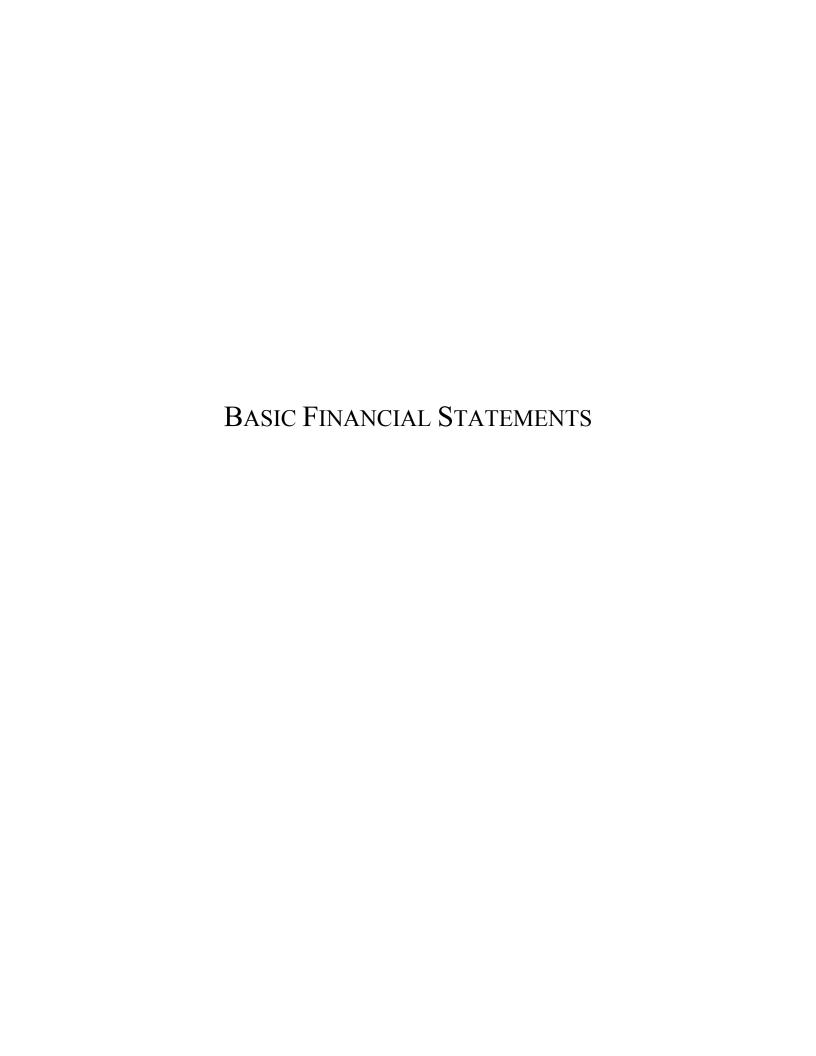
Economic Factors and Next Year's Budget and Rates

The unemployment rate, not seasonally adjusted, for the region at June 30, 2018 was 4.4 percent. This compares to New York State's unemployment rate of 4.5 percent. These factors are considered in preparing the District's budget.

The 2018-2019 adopted budget appropriations total of \$120,816,624 is an approximate increase of 3.4 percent as compared to \$116,804,058 in 2017-2018. The District's total budgeted tax levy in 2018-2019 is \$61,495,793, which is an approximate increase of 2.7 percent as compared to \$59,879,144 levied during the 2017-2018 year.

Requests for Information

This financial report is designed to provide a general overview of the District's finances for all those with an interest in the District's finances. Questions concerning any of the information provided in this report or requests for additional financial information should be addressed to Matthew J. Bystrak, Superintendent of Schools or Mr. Brian L. Schulz, District Treasurer, (716-677-3100) West Seneca Central School District, 675 Potters Road, West Seneca, New York 14224.





WEST SENECA CENTRAL SCHOOL DISTRICT, NEW YORK Statement of Net Position

June 30, 2018

	Primary Government
	Governmental Activities
ASSETS	
Cash and cash equivalents	\$ 2,214,950
Restricted cash and cash equivalents	14,188,540
Receivables	57,956
Intergovernmental receivables	12,350,958
Prepaid items	252,908
Inventories	86,972
Noncurrent net pension asset	2,186,411
Capital assets not being depreciated	372,855
Capital assets, net of accumulated depreciation	76,837,093
Total assets	108,548,643
DEFERRED OUTFLOWS OF RESOURCES	
Deferred outflows—relating to pension plans	34,849,910
Deferred outflows—loss on refunding	203,569
Total deferred outflows of resources	35,053,479
LIABILITIES	
Accounts payable	1,041,099
Accrued liabilities	663,445
Intergovernmental payables	248,103
Due to retirement systems	5,457,832
Unearned revenues	16,987
Noncurrent liabilities:	
Due within one year	7,119,803
Due within more than one year	37,481,817
Total liabilities	52,029,086
DEFERRED INFLOWS OF RESOURCES	
Deferred inflow—relating to pension plans	11,209,503
Total deferred inflows of resources	11,209,503
NET POSITION	
Net investment in capital assets	50,146,629
Restricted for:	
Tax certiorari	587,585
Unemployment insurance	848,250
Workers' compensation	5,514,367
Employee benefits	3,818,444
Capital - transportation	3,402,907
Unrestricted	16,045,351
Total net position	\$ 80,363,533

WEST SENECA CENTRAL SCHOOL DISTRICT, NEW YORK Statement of Activities

Year Ended June 30, 2018

Net (Expense) **Revenue and Changes**

				in Net Position
		Program Revenues		Primary
			Operating	Government
		Charges for	Grants and	Governmental
Function/Program	Expenses	Services	Contributions	Activities
Governmental activities:				
General support	\$ 15,224,542	\$ -	\$ 97,427	\$ (15,127,115)
Instruction	89,688,397	1,178,123	7,103,658	(81,406,616)
Pupil transportation	7,964,781	-	-	(7,964,781)
School food service	723,317	608,770	1,205,565	1,091,018
Interest and other fiscal charges	872,032			(872,032)
Total primary government	\$ 114,473,069	\$ 1,786,893	\$ 8,406,650	(104,279,526)
	General revenues	s:		
	Real property t	axes and items		60,560,563
	Non-property to	ax items		7,538,584
	Use of money a	and property		410,830
	Sale of property	y and compens	ation for loss	4,370
	Miscellaneous			435,894
	State sources—	-unrestricted		45,583,888
	Total general	revenues		114,534,129
	Change in ne	t position		10,254,603
	Net position—be	eginning		70,108,930
	Net position—en	nding		\$ 80,363,533

WEST SENECA CENTRAL SCHOOL DISTRICT, NEW YORK Balance Sheet—Governmental Funds

June 30, 2018

		Special 1	Revenue		Total
		Special	School	Capital	Governmental
	General	Aid	Lunch	Projects	Funds
ASSETS					
Cash and cash equivalents	\$ 1,939,944	\$ 2,033	\$ 272,973	\$ -	\$ 2,214,950
Restricted cash and cash equivalents	14,188,512	28	-	-	14,188,540
Receivables	57,203	50	703	-	57,956
Intergovernmental receivables	11,048,823	1,226,577	53,272	-	12,328,672
Due from other funds	963,966	-	-	-	963,966
Prepaid items	252,908	-	-	-	252,908
Inventories			86,972		86,972
Total assets	\$ 28,451,356	\$ 1,228,688	\$ 413,920	\$ -	\$ 30,093,964
LIABILITIES					
Accounts payable	\$ 1,006,854	\$ 32,841	\$ 1,404	\$ -	\$ 1,041,099
Accrued liabilities	403,810	-	-	-	403,810
Intergovernmental payables	248,103	-	-	-	248,103
Due to other funds	-	963,966	-	-	963,966
Due to retirement systems	5,702,158	231,853	34,963	-	5,968,974
Unearned revenues	16,959	28			16,987
Total liabilities	7,377,884	1,228,688	36,367		8,642,939
FUND BALANCES					
Nonspendable	252,908	-	86,972	-	339,880
Restricted	14,171,553	-	-	-	14,171,553
Assigned	1,816,326	_	290,581	-	2,106,907
Unassigned	4,832,685				4,832,685
Total fund balances	21,073,472		377,553		21,451,025
Total liabilities and fund balances	\$ 28,451,356	\$ 1,228,688	\$ 413,920	\$ -	\$ 30,093,964

WEST SENECA CENTRAL SCHOOL DISTRICT, NEW YORK Reconciliation of the Balance Sheet—Governmental Funds

to the Government-wide Statement of Net Position June 30, 2018

Amounts reported for governmental activities in the statement of net position (page 12) are different because:

Amounts reported for governmental activities in the statement of het position (page 12) are different	occause.
Total fund balances—governmental funds (page 14)	\$ 21,451,025
Other long-term receivables are not available to pay for current period expenditures and,	
therefore, are not reported in the funds.	22,286
Net pension assets are not financial resources and, therefore, are not reported in the funds.	2,186,411
Capital assets used in governmental activities are not financial resources and, therefore, are not reported in the funds. The cost of the assets is \$143,876,795 and the accumulated depreciation is \$66,666,847.	77,209,948
Deferred outflows and inflows of resources related to pensions are applicable to future periods and, therefore, not reported in the funds:	
Deferred outflows related to employer contributions \$ 5,330,060	
Deferred outflows relating to experience and investment earnings 29,519,850	
Deferred inflows of resources related to pension plans (11,209,503)	23,640,407
For refunding bonds, the difference between the reacquisition price and the net carrying amount of the refunded debt should be reported as a deferred charge and recognized as a component of interest expense over either the lesser of the life of the debt issuance or the hands refunded for the concernment wide statements.	
bonds refunded for the government-wide statements.	203,569
Reclassification of due to retirement systems to long-term liabilities.	511,142
Net accrued interest expense for serial bonds and the energy performance contract is not	
reported in the funds.	(259,635)
Long-term liabilities are not due and payable in the current period and, therefore, are not reported in the funds. The effect of these items are:	
Serial bonds \$ (25,200,000)	
Premium on serial bonds (1,965,362)	
Energy performance contract (101,526)	
Retirement systems payable (4,055,731)	
Intergovernmental payables (75,473)	
Compensated absences (9,927,731)	
Workers' compensation (1,692,181)	
Net pension liability (1,583,616)	(44,601,620)
Net position of governmental activities	\$ 80,363,533

WEST SENECA CENTRAL SCHOOL DISTRICT, NEW YORK Statement of Revenues, Expenditures, and Changes in Fund Balances—Governmental Funds Year Ended June 30, 2018

		Special Revenue			Total
	General	Special Aid	School Lunch	Capital Projects	Governmental Funds
REVENUES					
Real property taxes and tax items	\$60,560,563	\$ -	\$ -	\$ -	\$ 60,560,563
Non-property tax items	7,538,584	-	-	-	7,538,584
Charges for services	1,178,123	-	-	-	1,178,123
Use of money and property	410,817	-	13	-	410,830
Sale of property and					
compensation for loss	4,370	-	-	-	4,370
Miscellaneous	416,420	9,558	9,916	-	435,894
State sources	47,017,567	1,695,665	37,717	-	48,750,949
Federal sources	1,055,586	2,993,869	1,167,848	-	5,217,303
Sales—food service			608,770		608,770
Total revenues	118,182,030	4,699,092	1,824,264		124,705,386
EXPENDITURES					
Current:					
General support	10,946,010	-	865,909	-	11,811,919
Instruction	65,239,700	4,637,994	-	-	69,877,694
Pupil transportation	5,922,490	283,001	-	-	6,205,491
Employee benefits	23,914,179	-	307,009	-	24,221,188
Debt service:					
Principal	4,549,184	-	-	-	4,549,184
Interest	1,283,704	-	-	-	1,283,704
Cost of sales—food service	-	-	697,737	-	697,737
Capital outlay				99,996	99,996
Total expenditures	111,855,267	4,920,995	1,870,655	99,996	118,746,913
Excess (deficiency) of revenues					
over expenditures	6,326,763	(221,903)	(46,391)	(99,996)	5,958,473
OTHER FINANCING SOURCES (USES))				
Transfers in	-	221,903	200,000	99,996	521,899
Transfers out	(521,899)				(521,899)
Total other financing sources (uses)	(521,899)	221,903	200,000	99,996	
Net change in fund balances	5,804,864	-	153,609	-	5,958,473
Fund balances—beginning	15,268,608		223,944		15,492,552
Fund balances—ending	\$21,073,472	\$ -	\$ 377,553	<u>\$</u> -	\$ 21,451,025

WEST SENECA CENTRAL SCHOOL DISTRICT, NEW YORK

Reconciliation of the Statement of Revenues, Expenditures, and Changes in Fund Balances—Governmental Funds to the Government-wide Statement of Activities Year Ended June 30, 2018

Amounts reported for governmental activities in the statement of activities (page 13) are different because:

Net change in fund balances—total governmental funds (page 16)

\$ 5,958,473

Certain revenues in the statement of activities that do not provide current financial resources are not reported as revenues in the funds.

22,286

Governmental funds report capital outlays as expenditures. However, in the statement of activities the cost of those assets is allocated over their estimated useful lives and reported as depreciation expense. This is the amount by which depreciation exceeded capital outlays in the current period.

Capital asset additions, net of transfers	\$ 979,756	
Depreciation expense	(3,247,830)	
Loss on disposition	(14,611)	(2,282,685)

Net differences between pension contributions recognized on the fund financial statements and the government-wide financial statements are as follows;

District pension contributions \$ 5,330,060 Cost of benefits earned net of employee contributions. \$ (6,167,898) (837,838)

In the statement of activities, interest expense is recognized as it accrues, regardless of when it is paid.

31,863

The issuance of long-term debt provides current financial resources to governmental funds, while the repayment of the principal of long-term debt consumes the current financial resources of governmental funds. Neither transaction, however, has any effect on net position. Also, governmental funds report the effect of premiums, discounts, and similar items when debt is first issued, whereas these amounts are deferred and amortized in the statement of activities. Additionally, in the statement of activities, certain operating expenses are measured by the amounts earned during the year. In the governmental funds, however, expenditures for these items are measured by the amount of financial resources used (essentially, the amounts actually paid). The net effect of these differences in the treatment of long-term debt and the related items is as follows:

Repayment of serial bonds	\$ 4,155,000
Amortization of premium on serial bonds	467,053
Deferred loss on refunding	(87,244)
Repayment of energy performance contract	394,184
Change in retirement systems payable	713,561
Change in intergovernmental payables	(63,879)
Change in compensated absences	2,154,851
Change in workers' compensation	(371,022) 7,362,504
	Ф. 10 25 4 602

Change in net position of governmental activities

\$ 10,254,603

WEST SENECA CENTRAL SCHOOL DISTRICT, NEW YORK Statement of Net Position—Fiduciary Funds

June 30, 2018

	Private Purpose Trust	Agency Fund	
ASSETS			
Restricted cash and cash equivalents	\$ 156,409	\$ 341,640	
Total assets	156,409	\$ 341,640	
LIABILITIES			
Accounts payable	563	\$ -	
Extraclassroom activity funds	-	104,335	
Other agency liabilities		237,305	
Total liabilities	563	\$ 341,640	
NET POSITION			
Restricted for other purposes	155,846		
Total net position	\$ 155,846		

WEST SENECA CENTRAL SCHOOL DISTRICT, NEW YORK Statement of Changes in Net Position—Fiduciary Funds

Year Ended June 30, 2018

	Private Purpose Trust
ADDITIONS Contributions	\$ 340,932
DEDUCTIONS Program costs	311,070
Change in net position	29,862
Net position - beginning Net position - ending	125,984 \$ 155,846



WEST SENECA CENTRAL SCHOOL DISTRICT, NEW YORK

Notes to the Financial Statements Year Ended June 30, 2018

1. SUMMARY OF SIGNIFICANT ACCOUNTING POLICIES

The basic financial statements of West Seneca Central School District, New York (the "District") have been prepared in conformity with accounting principles generally accepted in the United States of America as applied to governmental units. The Governmental Accounting Standards Board ("GASB") is the accepted standard setting body for establishing governmental accounting and financial reporting principles. The more significant of the District's accounting policies are described below.

Description of Government-wide Financial Statements

The government-wide financial statements (i.e., statement of net position and the statement of activities) report information on all of the nonfiduciary activities of the District. All fiduciary activities are reported only in the fund financial statements. *Governmental activities*, which normally are supported by taxes, intergovernmental revenues and other nonexchange transactions, are reported separately from *business-type activities*, which rely to a significant extent on fees and charges to external customers for support. Likewise, the primary government is reported separately from certain legally separate component units for which the primary government is financially accountable. The District reports no business-type activities or component units.

Reporting Entity

The District is governed by the Education Law and other laws of the State of New York. The governing body is the Board of Education. The scope of activities included within the accompanying financial statements are those transactions which comprise District operations, and are governed by, or significantly influenced by, the Board of Education.

Essentially, the primary function of the District is to provide education for pupils. Support services such as transportation of pupils, food service, administration, finance, and plant maintenance are also included.

The financial reporting entity includes all funds, functions and organizations over which the District officials exercise oversight responsibility. Oversight responsibility is determined on the basis of financial interdependency, selection of governing authority, designation of management, ability to significantly influence operations and accountability for fiscal matters.

Extraclassroom Activity Funds—The Extraclassroom Activity Funds of the District represent funds of the students of the District. The Board of Education exercises general oversight of these funds. The Extraclassroom Activity Funds are independent of the District with respect to its financial transactions and the designation of student management. Separate audited financial statements (cash basis) of the Extraclassroom Activity Funds can be found at the District's business office. The District accounts for assets held as an agent for various student organizations in an agency fund.

Joint Venture—The District is a participating school district in the Erie No. 1 Board of Cooperative Educational Services ("BOCES"). Formed under Section 1950 of Education Law, a BOCES is a voluntary cooperative association of school districts in a geographic area that shares planning, services, and programs, and also provides educational and support activities. There is no authority or process by which the District can terminate its status as a component of BOCES. All BOCES property is held by the BOCES Board as a corporation under Section 1950(6) of Education Law.

The component school district boards elect the members of the BOCES governing body. There are no equity interests and no single participant controls the financial or operating policies. In addition, BOCES Boards are considered municipal corporations to permit them to contract with other municipalities on a cooperative basis under Section 119-n(a) of General Municipal Law.

The BOCES budget is comprised of separate spending plans for administrative, program, and capital costs. Each component school district shares in administrative and capital costs determined by its enrollment. Participating districts are charged a service fee for programs in which students participate, and for other shared contracted administrative services. Participating districts may also issue debt on behalf of BOCES. As of June 30, 2018, there was no debt issued by the District on behalf of BOCES.

During the fiscal year ended June 30, 2018, the District was billed \$6,132,150 for BOCES administrative and program costs. The District's share of BOCES aid and refunds amounted to \$1,910,558 for the year ended June 30, 2018. Audited financial statements are available from the Erie I BOCES administrative offices.

Basis of Presentation - Government-Wide Financial Statements

While separate government-wide and fund financial statements are presented, they are interrelated. The governmental activities column incorporates data from governmental funds. Separate financial statements are provided for governmental funds and fiduciary funds, even though the latter are excluded from the government-wide financial statements.

As a general rule, the effect of interfund activity has been eliminated from the government-wide financial statements. Exceptions to this general rule are payments and charges between the District's various functions. Elimination of these charges would distort the direct costs and program revenues reported for the various functions concerned.

Basis of Presentation - Fund Financial Statements

The fund financial statements provide information about the District's funds. Separate statements for each fund category—governmental and fiduciary—are presented. The emphasis of fund financial statements is on major governmental funds, each displayed in a separate column. All of the District's funds are considered major funds.

The District reports the following major governmental funds:

- General Fund—The General Fund constitutes the primary operating fund of the District and includes all operations not required to be recorded in other funds. The principal source of revenue for the General Fund are real property taxes and state sources.
- Special Aid Fund—The Special Aid Fund is used to account for special operating projects or programs supported in whole, or in part, with federal and state grants.
- *School Lunch Fund*—The School Lunch Fund is used to account for transactions of the District's food service operations.
- Capital Projects Fund—The Capital Projects Fund is used to account for financial resources to be used for the acquisition, construction or renovation of major capital facilities or equipment.

Additionally, the District reports the following fund type:

Fiduciary Funds—These funds are used to account for assets held by the District in a trustee capacity or as an agent for individuals, private organizations and/or other governmental units. Trust funds account for resources received and disbursements made in accordance with trust agreements or applicable legislative enactments for each particular fund. The fiduciary funds of the District include a Private Purpose Trust Fund and an Agency Fund.

- Private Purpose Trust Fund—The Private Purpose Trust Fund is used to account for assets held by the District for the benefit of external entities.
- Agency Fund—The Agency Fund is used to account for assets held by the District as an
 agent for individuals, including current and former employees, private organizations,
 various student groups and clubs and/or other governmental units. Included within the
 Agency Fund are the extraclassroom activity funds of the District, which represent funds of
 the students of the District. The Board of Education exercises general oversight of these
 funds.

During the course of operation the District has activity between funds for various purposes. Any residual balances outstanding at year-end are reported as due from/to other funds and advances to/from other funds. While these balances are reported in the fund financial statements, certain eliminations are made in the preparation of the government-wide financial statements. Balances between the funds included in governmental activities are eliminated so that only the net amount is included as internal balances in the governmental activities column.

Further, certain activity occurs during the year involving transfers of resources between funds. In the fund financial statements these amounts are reported at gross amounts as transfers in/out. While reported in the fund financial statements, certain eliminations are made in the preparation of the government-wide financial statements. Transfers between the funds included in governmental activities are eliminated so that only the net amount is included as transfers in the governmental activities column.

Measurement Focus and Basis of Accounting

The accounting and financial reporting treatment is determined by the applicable measurement focus and basis of accounting. Measurement focus indicates the type of resources being measured such as *current financial resources* or *economic resources*. The basis of accounting indicates the timing of transactions or events for recognition in the financial statements.

The government-wide financial statements are reported using the *economic resources measurement* focus and the accrual basis of accounting. Revenues are recorded when earned and expenses are recorded when a liability is incurred, regardless of the timing of related cash flows. Property taxes are recognized as revenue in the year for which they are levied. Grants and similar items are recognized as revenues as soon as all eligibility requirements imposed by the provider have been met.

The governmental fund financial statements are reported using the *current financial resources* measurement focus and the modified accrual basis of accounting. Revenues are recognized as soon as they are both measurable and available. Revenues are generally considered to be available when they are collectible within the current period or soon enough thereafter to pay liabilities of the current period. For this purpose, the District considers all revenues reported in the governmental funds to be available if they are collected within 150 days after the end of the current fiscal period. Expenditures generally are recorded when a liability is incurred, as under accrual accounting. However, debt service expenditures, as well as expenditures related to noncurrent payables to the Teachers' Retirement System, compensated absences, claims and judgments, and the net pension liability are recorded only when payment is due. General capital asset acquisitions are reported as expenditures in governmental funds.

Property taxes, non-property taxes, charges for services provided, and state and federal aid associated with the current fiscal period are all considered susceptible to accrual and have been recognized as revenues of the current fiscal period. Entitlements are recorded as revenues when all eligibility requirements are met and the amount is received during the period of availability (150 days of year-end). Expenditure driven grants are recognized as revenue when the qualifying expenditures have been incurred and all other eligibility requirements are met and amount is received during the period of availability (150 days of year-end). All other revenue items are considered to be measureable and available only when cash is received by the District.

The Private Purpose Fund is reported using the *economic resources measurement focus* and the *accrual basis of accounting*. The Agency Fund has no measurement focus, but utilizes the *accrual basis* of accounting for reporting assets and liabilities.

Assets, Liabilities, Deferred Outflows/Inflows of Resources, and Net Position/Fund Balance

Cash, Cash Equivalents and Investments— The District's cash and cash equivalents consist of cash on hand, demand deposits, time deposits and short-term, highly liquid investments with original maturities of three months or less from the date of acquisition. New York State law governs the District's investment policies. Permissible investments include obligations of the United States Treasury, U.S. government agencies, repurchase agreements and obligations of New York State or its localities. The District had no investments at June 30, 2018; however, it is the District's policy to report investments at fair value when applicable.

Restricted Cash and Cash Equivalents—Restricted cash and cash equivalents represents amounts to support fund balance restrictions, unspent proceeds of debt, unearned revenues, and amounts held on behalf of others.

Receivables—Receivables are shown net of an allowance for uncollectible accounts, when applicable. No allowance or uncollectible accounts has been provided since it is believed that such allowance would not be material.

Prepaid Items—Certain payments to vendors reflect costs applicable to future accounting periods and are recorded as prepaid items in both the government-wide and fund financial statements. The cost of prepaid items is recorded as expenditures/expenses when consumed rather than purchased.

Inventories—Inventories of food and/or supplies in the School Lunch Fund are recorded at cost on a first-in, first-out basis or, in the case of surplus food, at stated value which approximates market. Purchases of inventory items in other funds are recorded as expenditures at the time of purchase, and year-end balances are not maintained.

Capital Assets—Capital assets, which include land, construction in progress, land improvements, buildings and improvements, and equipment, are reported in the government-wide financial statements. Capital assets are defined by the District as assets with an initial individual cost of more than an established threshold for the type of asset and an estimated useful life in excess of five years. Such assets are recorded at historical cost or estimated historical cost. The reported value excludes normal maintenance and repairs, which are essentially amounts spent in relation to capital assets that do not increase the capacity or efficiency of the item or increase its estimated useful life. Donated capital assets are recorded at estimated fair market value of the item at the date of its donation. Major outlays for capital assets and improvements are capitalized as projects are completed.

Land and construction in progress are not depreciated. Land improvements, buildings and building improvements and equipment are depreciated using the straight line method over the estimated useful lives as presented on the following page.

	•	talization reshold	Estimated Useful Life (years)	
Land	\$	1	n/a	
Land improvements		5,000	20	
Buildings and building improvements		5,000	50	
Equipment		5,000	5-20	

The *capital outlays* character classification is employed only for expenditures reported in the Capital Projects Fund. Routine capital expenditures in the General Fund and other governmental funds are included in the appropriate functional category (for example, the purchase of a new school bus included as part of *expenditures—pupil transportation*). The amount reported as *capital outlays* in the Capital Projects Fund will also include non-capitalized, project-related costs (for example, furnishings).

Deferred Outflows/Inflows of Resources—In addition to assets, the statement of financial position will sometimes report a separate section for deferred outflows of resources. This separate financial statement element, deferred outflows of resources, represents a consumption of net position that applies to a future period(s) and so will not be recognized as an outflow of resources (expense/expenditure) until then. At June 30, 2018, the District has two items that qualifies for reporting in this category. The first item is related to pensions, reported in the government-wide financial statements. This represents the effect of the net change in the District's proportion of the collective net pension asset or liability, the difference during the measurement period between the District's contributions, its proportionate share of the total contribution to the pension systems not included in the pension expense, and any contributions to the pension systems made subsequent to the measurement date. The second item is a deferred loss on refunding which the District reports within the government-wide financial statements. A deferred charge on refunding results from the difference in the carrying value of refunded debt and its reacquisition price. This amount is deferred and amortized over the shorter of the life of the refunded or refunding debt.

In addition to liabilities, the statement of financial position will sometimes report a separate section for deferred inflows of resources. This separate financial statement element, *deferred inflows of resources*, represents an acquisition of net position that applies to a future period(s) and so will *not* be recognized as an inflow of resources (revenue) until that time. At June 30, 2018, the District has one item that qualify for reporting in this category. This item represents the effect of the net change in the District's proportion of the collective net pension liability and the difference during the measurement periods between the District's contributions, and its proportionate share of total contributions to the pension systems not included in pension expense.

Net Position Flow Assumptions—Sometimes the District will fund outlays for a particular purpose from both restricted (e.g., restricted bond or grant proceeds) and unrestricted resources. In order to calculate the amounts to report as restricted-net position and unrestricted-net position in the government-wide financial statements, a flow assumption must be made about the order in which the resources are considered to be applied. It is the District's policy to consider restricted-net position to have been depleted before unrestricted-net position is applied.

Fund Balance Flow Assumptions—Sometimes the District will fund outlays for a particular purpose from both restricted and unrestricted resources (the total of committed, assigned, and unassigned fund balance). In order to calculate the amounts to report as restricted, committed, assigned, and unassigned fund balance in the governmental fund financial statements, a flow assumption must be made about the order in which the resources are considered to be applied. It is the District's policy to consider restricted fund balance to have been depleted before using any of the components of unrestricted fund balance. Further, when the components of unrestricted fund balance can be used for the same purpose, committed fund balance is depleted first, followed by assigned fund balance. Unassigned fund balance is applied last.

Fund Balance Policies—Fund balance of governmental funds is reported in various categories based on the nature of any limitations requiring the use of resources for specific purposes. The District itself can establish limitations on the use of resources through either a commitment (committed fund balance) or an assignment (assigned fund balance).

The committed fund balance classification includes amounts that can be used only for the specific purposes determined by a formal action of the District's highest level of decision-making authority. The Board Education is the highest level of decision-making authority for the District that can, by adoption of a resolution prior to the end of the fiscal year, commit fund balance. Once adopted, the limitation imposed by the resolution remains in place until a similar action is taken (the adoption of another resolution) to remove or revise the limitation.

Amounts in the assigned fund balance classification are intended to be used by the District for specific purposes, but do not meet the criteria to be classified as committed. The Board of Education has by resolution authorized the District Treasurer to assign fund balance. The Board may also assign fund balance, as it does when appropriating fund balance to cover a gap between estimated revenue and appropriations in the subsequent year's appropriated budget. Unlike commitments, assignments generally only exist temporarily. In other words, an additional action does not normally have to be taken for the removal of an assignment. Conversely, as discussed above, an additional action is essential to either remove or revise a commitment.

Revenues and Expenses/Expenditures

Program Revenues—Amounts reported as program revenues include 1) charges to customers or applicants who purchase, use, or directly benefit from goods, services, or privileges provided and 2) grants and contributions that are restricted to meeting the operational or capital requirements of a particular function or segment. All taxes, including those dedicated for specific purposes, and other internally dedicated resources are reported as general revenues rather than as program revenues.

Property Taxes—Real property taxes are levied annually as of July 1st by the Board of Education and attached as an enforceable lien. Uncollected real property taxes are subsequently enforced by the County of Erie. An amount representing uncollected real property taxes transmitted to the County for enforcement is paid by the County to the District no later than the forthcoming April 1st.

Unearned Revenues—Certain revenues have not met the revenue recognition criteria for government-wide or fund financial purposes. At June 30, 2018, the District reported \$16,959 and \$28 of unearned revenue in the General Fund and Special Aid Fund, respectively, for tuition monies received in advance of performing services.

Compensated Absences—It is the District's policy to permit employees to accumulate earned but unused vacation and sick pay benefits. All vacation pay and sick pay are accrued when incurred in the government-wide financial statements. Payment of compensated absences recorded in the government-wide financial statements is dependent upon many factors; therefore, the timing of future payment is not readily determinable. However, such compensated absences are contractual obligations and will be funded as such payments become due.

Pensions—The District is mandated by New York State law to participate in the New York State Teachers' Retirement System ("TRS") and the New York State and Local Employees' Retirement System ("ERS"). For purposes of measuring the net pension liability/(asset), deferred outflows of resources and deferred inflows of resources related to pensions, and pension expense, information about the fiduciary net position of the defined benefit pension plans, and changes thereof, have been determined on the same basis as they are reported by the respective defined benefit pension plans. For

this purpose, benefit payments (including refunds of employee contributions) are recognized when due and payable in accordance with benefit terms. Investments are reported at fair value. More information regarding pensions is included in Note 6.

Other

Estimates—The preparation of the financial statements, in conformity with accounting principles generally accepted in the United States of America, requires management to make estimates and assumptions that affect the reported amounts of revenues, expenditures, assets, liabilities, deferred outflows/inflows of resources, and disclosure of contingent assets and liabilities at the date of the financial statements during the reported period. Actual results could differ from those estimates.

Adoption of New Accounting Pronouncements—During the year ended June 30, 2018, the District implemented GASB Statement No. 75, Accounting and Financial Reporting for Postemployment Benefits Other Than Pensions, GASB Statement No. 81, Irrevocable Split-Interest Agreements, No. 82, Pension Issues-an amendment of GASB Statements No. 67, No. 68, and No. 73, No. 85, Omnibus 2017, and No. 86, Certain Debt Extinguishment Issues. GASB Statement No. 75 improves accounting and financial reporting by state and local governments for postemployment benefits other than pensions (other postemployment benefits or OPEB). GASB Statement No. 81 improves accounting for financial reporting for irrevocable split-interest agreements by providing recognition and measurement guidance for the situation in which a government is a beneficiary. GASB Statement No. 82 addresses the issues raised during implementation of Statements No. 67, Financial Reporting for Pension Plans, No. 68, Accounting and Financial Reporting for Pensions, and No. 73, Accounting and Financial Reporting for Pensions and Related Assets That Are Not within the Scope of GASB 68, and Amendments to Certain Provisions of GASB Statements 67 and 68, GASB Statement No. 85 addresses practice issues that have been identified during implementation and application of certain GASB Statements. GASB Statement No. 86 improves consistency in accounting and financial reporting for in-substance defeasance of debt by providing guidance for transactions in which cash and other monetary assets acquired with only existing resources—resources other than the proceeds of refunding debt—are placed in an irrevocable trust for the sole purpose of extinguishing debt. This Statement also improves accounting and financial reporting for prepaid insurance on debt that is extinguished and notes to financial statements for debt that is defeased in substance. GASB Statements No. 75, 81, 82, 85 and 86 did not have a material impact on the District's financial position or results from operations.

Future Impacts of Accounting Pronouncements—The District has not completed the process of evaluating the impact that will result from adopting GASB Statement No. 83, Certain Asset Retirement Obligations, and No. 88, Certain Disclosures Related to Debt, including Direct Borrowing and Direct Payments, effective for the year ending June 30, 2019; No. 84, Fiduciary Activities and No. 90, Majority Equity Interests—an amendment of GASB Statements No. 14 and No. 61, effective for the year ending June 30, 2020; No. 87, Leases, and No. 89, Accounting for Interest Cost Incurred before the End of a Construction Period, effective for the year ending June 30, 2021. The District is, therefore, unable to disclose the impact that adopting GASB Statements No. 83, 84, 87, 88, 89 and 90 will have on its financial position and results of operations when such statements are adopted.

2. CASH, CASH EQUIVALENTS AND INVESTMENTS

The District's investment policies are governed by State statutes. District monies must be deposited in FDIC-Insured commercial banks or trust companies located within New York State. The District's Treasurer is authorized to use demand accounts and certificates of deposit. Permissible investments include obligations of the U.S. Treasury and U.S. Agencies, repurchase agreements, and obligations of New York State or its localities.

Collateral is required for demand deposit accounts, time deposit accounts and certificates of deposit at 100 percent of all deposits not covered by Federal deposit insurance. The District has entered into custodial agreements with the various banks which hold their deposits. These agreements authorize the obligations that may be pledged as collateral. Obligations that may be pledged as collateral are outlined in Chapter 623 of the laws of the State of New York. Cash and cash equivalents reported by the District at June 30, 2018, are as follows:

	G	overnmental	Fiduciary	
		Funds	Funds	Total
Deposits	\$	16,403,490	\$ 498,049	\$ 16,901,539
Total	\$	16,403,490	\$ 498,049	\$ 16,901,539

Deposits—All deposits are carried at fair value, and are classified by custodial credit risk at June 30, 2018 as follows:

	Bank		(Carrying
Credit Risk Category	Balance			Amount
FDIC insured	\$	386,454	\$	382,871
Uninsured:				
Collateral held by the pledging bank's				
agent in the District's name	_1	9,018,470	_1	6,518,668
Total deposits	\$ 1	9,404,924	\$ 1	6,901,539

Custodial Credit Risk—Deposits—Custodial credit risk is the risk that in the event of a bank failure, the District's deposits may not be returned to it. As noted above, by State statute all deposits in excess of FDIC insurance coverage must be collateralized. At June 30, 2018, the District's deposits were either FDIC insured or collateralized with securities held by the pledging bank's agent in the District's name.

Restricted Cash and Cash Equivalents—The District reports unspent proceeds of debt, and amounts to support unearned revenues, restricted fund balances and amounts held on behalf of others as restricted cash and cash equivalents. At June 30, 2018, the District reported \$14,188,540 of restricted cash within its governmental funds and \$498,049 within its fiduciary funds.

Investments—The District had no investments at June 30, 2018.

Interest Rate Risk—In accordance with its investment policy, the District manages exposures by limiting investments to low risk type investments governed by New York State statutes.

3. RECEIVABLES

Major revenues accrued by the District at June 30, 2018 consisted of the following:

Receivables—Primarily represents amounts due for non-resident student tuition and transportation services and for health services provided to non-resident, non-public students. The District reported amounts of \$57,203, \$50 and \$703 in the General Fund, Special Aid Fund and School Lunch Fund, respectively.

Intergovernmental Receivables—Represents amounts due from other units of government, such as Federal, New York State and other local governments. Intergovernmental receivables at June 30, 2018 are presented below:

General Fund:		
State aid (general and excess cost)	\$ 5,816,614	
Sales tax	3,056,616	
BOCES aid	1,318,558	
Medicaid management information systems	533,469	
Other school districts	323,566	\$ 11,048,823
Special Aid Fund:		
Summer chapter 4408	324,029	
Title I	185,355	
Chapter 4201	145,384	
Universal pre-kindergarten	148,777	
Section 611	346,183	
Section 619	15,372	
Teacher center	19,046	
Title II	42,431	1,226,577
School Lunch Fund:		
National school lunch program		53,272
Total governmental funds		<u>\$12,328,672</u>

4. CAPITAL ASSETS

Capital asset activity for governmental activities for the year ended June 30, 2018 was as follows:

	Balance 7/1/2017 Increas		Decreases	Balance 6/30/2018	
Capital assets, not being depreciated:					
Land	\$ 372,855	\$ -	\$ -	\$ 372,855	
Construction in progress		99,996	99,996		
Total capital assets, not being depreciated	372,855	99,996	99,996	372,855	
Capital assets, being depreciated:					
Land improvements	2,432,266	-	-	2,432,266	
Buildings and building improvements	124,809,183	99,996	17,023	124,892,156	
Equipment	15,751,638	879,760	451,880	16,179,518	
Total capital assets, being depreciated	142,993,087	979,756	468,903	143,503,940	
Less accumulated depreciation for:					
Land improvements	1,856,829	114,563	-	1,971,392	
Buildings and building improvements	49,489,917	2,458,084	2,411	51,945,590	
Equipment	12,526,563	675,183	451,881	12,749,865	
Total accumulated depreciation	63,873,309	3,247,830	454,292	66,666,847	
Total capital assets, being depreciated, net	79,119,778	(2,268,074)	14,611	76,837,093	
Governmental activities, capital assets, net	\$ 79,492,633	\$ (2,168,078)	\$ 114,607	\$ 77,209,948	

Depreciation expense was charged to the functions and programs of governmental activities as follows:

General support	\$ 433,027
Instruction	2,572,104
Transportation	217,120
School food service	25,579
	\$ 3,247,830

5. ACCRUED LIABILITIES

Accrued liabilities reported by governmental funds at June 30, 2018, were as follows:

	General
	 Fund
Salary and employee benefits	\$ 403,810

6. PENSION OBLIGATIONS

The District participates in the New York State Teachers' Retirement System ("TRS") and the New York State and Local Employees' Retirement System ("ERS") (the "Systems"). These cost-sharing multiple-employer public employee retirement systems compute contribution requirements based on the New York State Retirement and Social Security Law ("NYSRSSL").

Plan Descriptions and Benefits Provided

Teachers' Retirement System—TRS provides retirement benefits as well as, death and disability benefits to plan members and beneficiaries as authorized by the Education Law and the Retirement and Social Security Law of the State of New York. TRS is governed by a 10 member Board of Trustees. TRS benefits are established under New York State Law. Membership is mandatory and automatic for all full-time teachers, teaching assistants, guidance counselors and administrators employed in New York Public Schools and BOCES who elected to participate in TRS. Once a public employer elects to participate in TRS, the election is irrevocable. The New York State Constitution provides that pension membership is a contractual relationship and plan benefits cannot be diminished or impaired. Benefits can be changed for future members only by enactment of a State statute. Additional information regarding TRS, may be obtained by writing to the New York State Teachers' Retirement System, 10 Corporate Woods Drive, Albany, NY 12211-2395 or by referring to the NYSTRS Comprehensive Annual Financial report which can be found on TRS's website at www.nystrs.org.

Employees' Retirement System—ERS provides retirement benefits as well as death and disability benefits. The net position of ERS is held in the New York State Common Retirement Fund (the "Fund"), which was established to hold all net assets and record changes in plan net position allocated to ERS. The Comptroller of the State of New York serves as the trustee of the Fund and is the administrative head of ERS. ERS benefits are established under the provisions of the New York State Retirement and Social Security Law ("RSSL"). Once a public employer elects to participate in ERS, the election is irrevocable. The New York State Constitution provides that pension membership is a contractual relationship and plan benefits cannot be diminished or impaired. Benefits can be changed for future members only by enactment of a State statute. The District also participates in the Public Employees' Group Life Insurance Plan ("GLIP"), which provides death benefits in the form of life insurance. ERS is included in the State's financial report as a pension trust fund. That report, including information with regard to benefits provided, may be found at www.osc.state.ny.us/retire/publications/index.php or obtained by writing to the New York State and Local Retirement System, 110 State Street, Albany, NY 12244.

The Systems are noncontributory except for employees who joined after July 27, 1976, who contribute three percent (3%) of their salary for the first ten years of membership, and employees who joined on or after January 1, 2010 who generally contribute 3.0 to 3.5 percent of their salary for their entire length of service. In addition, employee contribution rates under ERS tier VI vary based on a sliding salary scale. For TRS, contribution rates are established annually by the New York State Teachers' Retirement Board pursuant to Article 11 of the Education law. For ERS, the Comptroller annually certifies the actuarially determined rates expressly used in computing the employers' contributions based on salaries paid during the Systems' fiscal year ending March 31.

Pension Liabilities/(Assets), Pension Expense, and Deferred Outflows of Resources and Deferred Inflows of Resources Related to Pensions—The net pension liability/(asset) was measured as of June 30, 2017 for TRS and March 31, 2018 for ERS. The total pension liability/(asset) used to calculate the net pension liability/(asset) was determined by actuarial valuations as of June 30, 2016 and April 1, 2017, respectively, with update procedures used to roll forward the total pension liability/(asset) to the measurement dates. The District's proportion of the net pension liability/(asset) was based on a projection of the District's long-term share of contributions to the Systems relative to the projected contributions of all participating members, actuarially determined. This information was provided by the TRS and ERS Systems in reports provided to the District.

	TRS	<u>ERS</u>
Measurement date	June 30, 2017	March 31, 2018
Net pension liability/(asset)	\$ (2,186,411)	\$ 1,583,616
District's portion of the Plan's total		
net pension liability/(asset)	0.287648%	0.0490672%

For the year ended June 30, 2018, the District recognized a pension expense of \$5,634,721 and \$2,150,419 for the TRS and ERS, respectively. At June 30, 2018 the District reported deferred outflows of resources and deferred inflows of resources related to pensions from the following sources:

	Deferred Outflows of Resources		Deferred Inflov		vs of Resources			
	TRS ER		ERS	RS TRS		ERS		
Differences between expected and								
actual experiences	\$	1,798,879	\$	564,825	\$	852,456	\$	466,750
Changes of assumptions		22,247,152		1,050,068		-		-
Net difference between projected and actual								
earnings on pension plan investments		-		2,300,076		5,149,629		4,540,119
Changes in proportion and differences								
between the District's contributions and								
proportionate share of contributions		766,945		791,905		111,603		88,946
District contributions subsequent								
to the measurement date		4,624,710		705,350		-		
Total	\$	29,437,686	\$	5,412,224	\$	6,113,688	\$	5,095,815

District contributions subsequent to the measurement date will be recognized as a reduction of the net pension liability in the year ending June 30, 2019. Other amounts reported as deferred outflows of resources and deferred inflows of resources related to pensions will be recognized in pension expense as follows:

Year Ended June 30,	TRS	ERS
2019	\$ 643,785	\$ 574,913
2020	6,023,739	522,113
2021	4,349,879	(1,020,061)
2022	1,183,465	(465,906)
2023	4,337,625	-
Thereafter	2,160,795	-

Actuarial Assumptions—The total pension liability/(asset) as of the measurement dates were determined by using actuarial valuations as noted in the table below, with update procedures used to roll forward the total pension liability/(asset) to the measurement date. The actuarial valuations used the following actuarial assumptions:

	TRS	ERS
Measurement date	June 30, 2017	March 31, 2018
Actuarial valuation date	June 30, 2016	April 1, 2017
Interest rate	7.25%	7.00%
Salary scale	1.90%-4.72%	3.80%
Decrement tables	July 1, 2009 -	April 1, 2010 -
	June 30, 2014	March 31, 2015
Inflation rate	2.5%	2.5%

For TRS, annuitant mortality rates are based on July 1, 2009 – June 30, 2014 System experience with adjustments for mortality improvements based on the Society of Actuaries Scale MP2014, applied on a generational basis. For ERS, annuitant mortality rates are based on April 1, 2010 – March 31, 2015 System's experience with adjustments for mortality improvements based on the Society of Actuaries' Scale MP-2014.

For TRS, the actuarial assumptions used in the June 30, 2016 valuation are based on the results of an actuarial experience study for the period July 1, 2009 – June 30, 2014. For ERS, the actuarial assumptions used in the April 1, 2018 valuation are based on the results of an actuarial experience study for the period April 1, 2010 – March 31, 2015.

The long-term rate of return on pension plan investments was determined using a building block method in which the best estimate ranges of expected future real rates of return (expected returns net of investment expense and inflation) are developed for each major asset class. These ranges are combined to produce the long-term expected rate of return by weighting the expected future real rates of return by each the target asset allocation percentage and by adding expected inflation. Best estimates of the arithmetic real rates of return for each major asset class included in the target asset allocation are summarized below:

_	TRS	ERS	TRS	ERS		
			Long-Terr	n Expected		
	Target Al	location	Real Rate of Return			
Measurement date			June 30, 2017	March 31, 2018		
Asset class:						
Domestic equities	35.0 %	36.0 %	5.9 %	4.6 %		
International equities	18.0	14.0	7.4	6.4		
Private equity	8.0	10.0	9.0	7.5		
Real estate	11.0	10.0	4.3	5.6		
Absolute return strategies	0.0	2.0	0.0	3.8		
Domestic fixed income securities	16.0	0.0	1.6	0.0		
Global fixed income securities	2.0	0.0	1.3	0.0		
High-yield fixed income securities	1.0	0.0	3.9	0.0		
Opportunistic portfolio	0.0	3.0	0.0	5.7		
Real assets	0.0	3.0	0.0	5.3		
Bonds and mortgages	8.0	17.0	2.8	1.3		
Short-term	1.0	1.0	0.6	0.0		
Inflation-indexed bonds	0.0	4.0	0.0	1.3		
Total	100 %	100 %				

Discount Rate—The discount rate used to calculate the total pension liability was 7.25% for TRS and 7.0% for ERS. The projection of cash flows used to determine the discount rate assumes that contributions from plan members will be made at the current contribution rates and that contributions from employers will be made at statutorily required rates, actuarially. Based upon the assumptions, the Systems' fiduciary net position was projected to be available to make all projected future benefit payments of current plan members. Therefore the long term expected rate of return on pension plan investments was applied to all periods of projected benefit payments to determine the total pension liability.

Sensitivity of the Proportionate Share of the Net Pension Liability/(Asset) to the Discount Rate Assumption—The chart below presents the District's proportionate share of the net pension liability/(asset) calculated using the discount rate of 7.25% for TRS and 7.0% for ERS, as well as what the District's proportionate share of the net pension liability/(asset) would be if it were calculated using a discount rate that is one percentage-point lower (6.25% for TRS and 6.0% for ERS) or one percentage-point higher (8.25% for TRS and 8.0% for ERS) than the current assumption.

	1% Decrease	Current Assumption	1% Increase
TRS	(6.25%)	(7.25%)	(8.25%)
Employer's proportionate share of the net pension liability/(asset)	\$ 37,665,377	\$ (2,186,411)	\$ (35,560,305)
	1% Decrease	Current Assumption	1% Increase
ERS	(6.0%)	(7.0%)	(8.0%)
Employer's proportionate share of the net pension liability/(asset)	\$11,982,062	\$ 1,583,616	\$ (7,213,054)

Pension Plan Fiduciary Net Position—The components of the current-year net pension liability/(asset) of the employers as of the respective valuation dates, were as follows:

	(Dollars in Thousands)				
	TRS	ERS			
Valuation date	June 30, 2016	April 1, 2017			
Employers' total pension (asset)/liability	\$ 114,708,261	\$ 183,400,590			
Plan fiduciary net position	115,468,360	180,173,145			
Employers' net pension (asset)/liability	\$ (760,099)	\$ 3,227,445			
System fiduciary net position as a percentage of total pension liability	100.7%	98.2%			

Payables to the Pension Plan—For TRS, employer and employee contributions for the fiscal year ended June 30, 2018 are paid to the System in September, October and November 2018 through a state aid intercept. Accrued retirement contributions as of June 30, 2018 represent employee and employer contributions for the fiscal year ended June 30, 2018 based on paid TRS wages multiplied by the employer's contribution rate, by tier and employee contributions for the fiscal year as reported to the TRS System. Accrued retirement contributions as of June 30, 2018 amounted to \$5,263,624.

For ERS, employer contributions are paid annually based on the System's fiscal year which ends on March 31st. Accrued retirement contributions as of June 30, 2018 represent the projected employer contribution for the period of April 1, 2018 through June 30, 2018 based on paid ERS wages multiplied by the employer's contribution rate, by tier. Accrued retirement contributions as of June 30, 2018 amounted to \$705,350.

7. RISK MANAGEMENT

The District is exposed to various risks of losses. Generally, all risks of loss are covered through the purchase of commercial insurance with the exception of workers' compensation claims. Settled claims under the District's commercial insurance have not exceeded commercial coverage in any of the past three fiscal years. The District has decided to self-insure its workers' compensation expenditures that are less than the minimum claim covered by its umbrella insurance policy. The District reports its risk management activities in the funds which incurred the expense. Claims expenditures and liabilities are reported when it is probable that a loss has occurred and the amount of that loss can be reasonably estimated.

Total claims and judgments expenditures of \$768,159 were recorded in the General Fund for the year ended June 30, 2018.

Liabilities of the plan are reported when it is probable that a loss has occurred and the amount of the loss can be reasonably estimated. Liabilities include an amount for claims that have been incurred but not reported ("IBNR"). Claim liabilities are calculated considering the effects of inflation, recent claim settlement trends including frequency and amount of payouts, and other economic and social factors. The District uses an excess loss policy for claims exceeding \$400,000 for workers' compensation to reduce its exposure to large losses.

The following summarizes workers' compensation claims reported and claim payments including liability balances outstanding for fiscal years ended June 30, 2017 and June 30, 2018.

Fiscal Year	Balance			Balance	
Ended June 30,	7/1/2017	Claims	Payments	6/30/2018	
2018	\$ 1,321,159	\$ 1,139,181	\$ 768,159	\$ 1,692,181	
2017	1,409,465	915,101	1,003,407	1,321,159	

At June 30, 2018 and 2017, \$5,514,367 and \$3,927,551, respectively, of the General Fund's fund balance was reserved for loss contingencies for purposes of funding the District's future workers' compensation claim liabilities.

8. LONG-TERM LIABILITIES

In the government-wide financial statements long-term debt and other long-term obligations are reported as liabilities in the statement of net position.

In the fund financial statements, governmental funds recognize bond premiums and discounts during the current period. The face amount of debt issued is reported as other financing sources. Premiums received on debt issuances are reported as other financing sources, while discounts on debt issuances are reported as other financing uses. Further, the unmatured principal of general long-term debt does not require current appropriation and expenditure of governmental fund financial resources.

The District's outstanding long-term liabilities include serial bonds, premiums on serial bonds, energy performance contract, retirement systems payable, intergovernmental payables, compensated absences, workers' compensation and net pension liability. The serial bonds of the District are secured by its general credit and revenue raising powers, as per State statute.

A summary of the District's long term debt at June 30, 2018 is shown below:

	Balance			Balance	Due Within
	7/1/2017	Additions	Reductions	6/30/2018	One Year
Serial bonds	\$ 29,355,000	\$ -	\$ 4,155,000	\$ 25,200,000	\$ 4,305,000
Premium on serial bonds	2,432,415		467,053	1,965,362	467,053
Bonds payable, net	31,787,415	-	4,622,053	27,165,362	4,772,053
Energy performance contract	495,710	-	394,184	101,526	101,526
Retirement systems payable	4,810,058	-	754,327	4,055,731	745,944
Intergovernmental payables	11,594	75,473	11,594	75,473	75,473
Compensated absences*	12,082,582	-	2,154,851	9,927,731	496,387
Workers' compensation	1,321,159	1,139,181	768,159	1,692,181	928,420
Net pension liability*	7,827,252		6,243,636	1,583,616	
Total	\$ 58,335,770	\$ 3,390,259	\$ 17,124,409	\$ 44,601,620	\$ 7,119,803

(*reductions to the compensated absences and net pension liability are shown net of additions.)

Serial Bonds—The District issues general obligation bonds to provide funds for the acquisition, construction, and renovation of major capital facilities. Serial bonds have been issued for governmental activities. General obligation bonds are direct obligations and pledge the full faith and credit of the government. These bonds generally are issued as serial bonds with equal amounts of principal maturing each year with maturities that range from 6 to 16 years.

Principal is paid annually, interest is paid semi-annually; these payments are recorded in the General Fund. A summary of additions and payments for the year ended June 30, 2018 is shown below:

	Original	Interest	Issue/	Balance			Balance
Description	Issue	Rate (%)	Maturity	7/1/2017	Additions	Payments	6/30/2018
District improvements	\$20,000,000	2.98	2013/2028	\$16,075,000	\$ -	\$1,425,000	\$14,650,000
District improvements	13,895,000	2.00	2015/2021	13,280,000		2,730,000	10,550,000
Total				\$29,355,000	\$ -	\$4,155,000	\$25,200,000

Amortization of Bond Premiums—The District issued serial bonds in the amounts of \$20,000,000 and \$13,895,000 and received bond premiums of \$1,730,547 and \$1,717,210, respectively. The premiums are being amortized on a straight-line basis over the life of the bonds, which mature on November 26, 2028 and October 16, 2021, respectively. Unamortized bond premiums at June 30, 2018 total \$1,965,362.

Energy Performance Contract ("EPC")—In 2003, the District entered into an Energy Performance Contract for modifications to various facilities. The modifications were made to improve energy efficiency District-Wide. The EPC carries an interest rate of 4.81% and is payable quarterly. The final payment of \$102,747, including interest was made subsequent to year end on August 31, 2018. Total outstanding balance at June 30, 2018 was \$101,526.

The requirements of the energy performance contract are summarized below:

Total minimum lease payments due year ending June 30, 2019	\$ 102,747
Less: amounts representing imputed interest	 (1,221)
Present value of minimum lease payments	\$ 101,526

The assets acquired through the energy performance contract are presented below:

	Governmental
	Activities
Assets:	
Special purpose equipment	\$ 4,109,199
Less: Accumulated depreciation	(3,715,400)
Total	\$ 393,799

Retirement Systems Payable—This amount represents previous payments to the New York State Employees' Retirement System and the New York State Teachers' Retirement System that the District has elected to amortize over a ten year period. At June 30, 2018, the District reported a retirement systems payable of \$4,055,731 of which \$745,944 is considered payable on the fund financial statements and is recorded within the General Fund.

Intergovernmental Payables—This represents liabilities to other municipalities which is not expected to be paid with current financial resources. At June 30, 2018 the District reported \$75,473 of intergovernmental payables.

Compensated Absences—In addition to pension benefits, the District allows certain employees to convert unused sick and vacation time into either cash or a deferred income plan to pay for future health insurance premiums at retirement. Such benefits are pursuant to a Special Retirement Agreement and an Attendance Improvement Program. Currently, 177 retirees who meet these eligibility requirements have elected to convert such time for the payment of health insurance premiums. The District has paid premiums and health insurance buyouts of approximately \$853,473 for the year ended June 30, 2018 on behalf of retirees.

As explained in Note 1, the District records the value of compensated absences. The annual budgets of the operating funds provide funding for these benefits as they become payable. The value recorded in the government-wide financial statements at June 30, 2018, for governmental activities is \$9,927,731, of which management estimates that \$496,387 is due within one year. Since payment of compensated absences' is dependent upon many factors, the timing of future payments is not readily determinable.

Workers' Compensation—As described in Note 7, the District is self-insured for workers' compensation claims under the District's commercial insurance limit. Liabilities are established for workers' compensation in accordance with GASB requirements. At June 30, 2018, the District reported \$1,692,181 of workers' compensation liability.

Net Pension Liability—The District reported a liability, totaling \$1,583,616, for its proportionate share of the net pension liability for the Employees' Retirement System. Refer to Note 6 for additional information related to the District's net pension liability.

The following is a maturity schedule of the District's indebtedness:

		Premium Energy		Retirement			
	Serial	(on Serial	Pe	Performance		Systems
	 Bonds		Bonds	Contract			Payable
2019	\$ 4,305,000	\$	467,053	\$	101,526	\$	745,944
2020	4,480,000		467,053		-		771,443
2021	4,660,000		238,092		-		797,825
2022	3,125,000		123,611		-		259,953
2023	1,610,000		123,611		-		268,838
2024-2028	7,020,000		545,942		-		1,179,441
Thereafter	 		-		_		32,287
Total	\$ 25,200,000	\$	1,965,362	\$	101,526	\$	4,055,731

							Net	
	Intergo	vernmental	Co	mpensated		Workers'	Pension	
	Pa	ıyables		Absences	Co	mpensation	Liability	 Total
2019	\$	75,473	\$	496,387	\$	928,420	\$ -	\$ 7,119,803
2020		-		-		-	-	5,718,496
2021		-		-		-	-	5,695,917
2022		-		-		-	-	3,508,564
2023		-		-		-	-	2,002,449
2024-2028		-		-		-	-	8,745,383
Thereafter		-		9,431,344		763,761	 1,583,616	 11,811,008
Total	\$	75,473	\$	9,927,731	\$	1,692,181	\$ 1,583,616	\$ 44,601,620

Interest requirements on serial bonds payable are as follows:

Year	Interest				
2019	\$	1,083,425			
2020		871,050			
2021		642,550			
2022		447,925			
2023		329,550			
2024-2028		599,650			
Total	\$	3,974,150			

9. NET POSITION AND FUND BALANCE

The government-wide financial statements utilize a net position presentation. Net position is categorized as net investment in capital assets, restricted and unrestricted.

• Net Investment in Capital Assets—This category groups all capital assets into one component of net position. Accumulated depreciation and the outstanding balances of debt that are attributable to the acquisition, construction or improvement of these assets reduce the balance in this category.

- **Restricted Net Position**—This category represents external restrictions imposed by creditors, grantors, contributors, or laws and regulations of other governments and restrictions imposed by law through constitutional provisions or enabling legislation.
- *Unrestricted Net Position*—This category represents net position of the District not restricted for any project or other purpose.

In the fund financial statements, nonspendable amounts represent net current financial resources that cannot be spent because they are either not in spendable form or legally or contractually required to be maintained intact. Nonspendable fund balance maintained by the District at June 30, 2018, includes:

- **Prepaid items**—Represents the portion of fund balance, \$252,908, composed of prepayments for the New York Schools insurance reciprocal premium. This balance is nonspendable within the General Fund as prepaid items do not represent an available resource.
- *Inventories*—Represents the portion of fund balance, \$86,972 composed of inventory. This balance is nonspendable within the School Lunch Fund as the inventory does not represent an available resource.

In the fund financial statements, restricted fund balances are amounts constrained to specific purposes (such as creditors, grantors, contributors, or laws and regulations of other governments) through constitutional provisions or by enabling legislation. Restricted fund balance maintained by the District at June 30, 2018 includes:

	(General
		Fund
Tax certiorari	\$	587,585
Unemployment insurance		848,250
Workers' compensation		5,514,367
Employee benefits		3,818,444
Capital - transportation		3,402,907
Total	\$ 1	4,171,553

- Restricted for Tax Certiorari—According to Education Law Section 3651.1-a, this restriction must be used to establish a reserve fund for tax certiorari and to expend from the fund without voter approval. The monies held in the restriction shall not exceed the amount that might reasonably be deemed necessary to meet anticipated judgments and claims arising out of tax certiorari proceedings. Any resources deposited to the reserve which are not expended for tax certiorari proceeds in the year such monies are deposited must be returned to the General Fund on or before the first day of the fourth fiscal year after deposit of these monies.
- Restricted for Unemployment Insurance—According to General Municipal Law Section 6-m, this restriction must be used to pay the cost of reimbursement to the State Unemployment Insurance Fund for payments made to claimants where the employer has elected to use the benefit reimbursement method. The restriction may be established by Board action and is funded by budgetary appropriations and such other funds as may be legally appropriated. Within sixty days after the end of any fiscal year, excess amounts may either be transferred to another reserve or the excess applied to the appropriations of the next succeeding fiscal year's budget. If the District elects to convert to tax (contribution) basis, excess resources in the fund over the sum sufficient to pay pending claims may be transferred to any other reserve fund.

- Restricted for Workers' Compensation—According to General Municipal Law Section 6-j, this restriction must be used to pay for compensation benefits and other expenses authorized by Article 2 of the Workers' Compensation Law, and for payment of expenses of administering this self-insurance program. The reserve may be established by Board action, and is funded by budgetary appropriations and such other funds as may be legally appropriated. Within sixty days after the end of the fiscal year, excess amounts may either be transferred to another reserve or the excess applied to the appropriations of the next succeeding fiscal year's budget.
- Restricted for Employee Benefits—According to General Municipal Law Section 6-p, this restriction must be used for the payment of accrued employee benefit due an employee upon termination of the employee's service. This reserve may be established by a majority vote of the Board, and is funded by budgetary appropriations and such other reserves and funds that may be legally appropriated.
- Restricted for Capital Transportation—According to Education Law Section 3651, this restriction must be used to pay the cost of any object or purpose for which bonds may be issued. The creation of a capital reserve fund requires authorization by a majority of the voters establishing the purpose of the reserve, the ultimate amount, its probable term and the source of the funds. Expenditure may be made from the restriction only for a specific purpose further authorized by the voters. The form for the required legal notice for the vote on establishing and funding the reserve and the form of the proposition to be placed on the ballot are set forth in Section 3651 of the Education Law.

In the fund financial statements, commitments are amounts that are subject to a purpose constraint imposed by a formal action of the District's highest level of decision-making authority. As of June 30, 2018, the District has no committed fund balance.

In the fund financial statements, assignments are not legally required segregations but are segregated for a specific purpose by the District at June 30, 2018 and include:

	General		School			
		Fund		Lunch Fund		Total
Subsequent year's expenditures	\$	1,729,769	\$	-	\$	1,729,769
Encumbrances		86,557		-		86,557
School lunch				290,581		290,581
Total	\$	1,816,326	\$	290,581	\$	2,106,907

- Assigned to Subsequent Year's Expenditures—Representing available fund balance being appropriated to meet expenditure requirements in the 2018-19 fiscal year, \$1,729,769, at June 30, 2018.
- Assigned to Encumbrances—Represents amounts related to unperformed (executory) contracts for goods and services. The District has \$86,557 of fund balance assigned to encumbrances at June 30, 2018.
- Assigned to Specific Use—Representing remaining fund balance of \$290,581 within the special revenue fund used to maintain school lunch operations.

If the District must use funds for emergency expenditures the Board of Education shall authorize the Business Administrator to expend funds first from funds classified under GASB as nonspendable (if funds become available) then restricted funds. The use of committed and assigned funds as classified by GASB will occur after the exhaustion of available restricted funds. Finally, if no other fund balances are available, the District will use unassigned fund balance.

10. INTERFUND BALANCES AND ACTIVITY

Interfund receivables and payables are short-term in nature and exist because of temporary advances or payments made on behalf of other funds. The composition of interfund balances as of June 30, 2018 is as follows:

		Interfund						
Fund	Re	eceivables	I	Payables				
General Fund	\$	963,966	\$	-				
Special Aid Fund				963,966				
Total	\$	963,966	\$	963,966				

The outstanding balances between funds result from payments made on behalf of other funds or temporary advances. All of these balances are expected to be collected/paid within the subsequent year.

The District made the following transfers during the year ended June 30, 2018:

		Transfers in:								
	Special	Special Capital School								
	Aid	Projects	Lunch							
Fund	Fund	Fund	Fund	Total						
Transfers out:										
General Fund	\$ 221,903	\$ 99,996	\$ 200,000	\$ 521,899						

Transfers are used primarily to finance certain special aid and school lunch programs, and to support capital project expenditures.

11. AGENCY FUND

The Agency Fund exists for temporary deposit funds. The following is a summary of changes in assets and liabilities for the fiscal year ended June 30, 2018:

	Balance 7/1/2017	Increases	Decreases	Balance 6/30/2018
ASSETS				
Restricted cash and cash equivalents	\$315,908	\$71,209,614	<u>\$71,183,882</u>	\$ 341,640
Total	\$315,908	<u>\$71,209,614</u>	<u>\$71,183,882</u>	\$ 341,640
LIABILITIES				
Extraclassroom activity funds	\$ 93,896	\$ 191,971	\$ 181,532	\$ 104,335
Other fund liabilities	222,012	71,017,643	71,002,350	237,305
Total	\$315,908	\$71,209,614	\$71,183,882	\$ 341,640

12. LABOR RELATIONS

District employees are represented by five bargaining units with the balance governed by Board of Education rules and regulations. The Supervisors and Directors, Managerial Assistants and Administration Association contracts are negotiated through June 30, 2019. The CSEA and Teachers Association contracts are negotiated through June 30, 2020.

13. COMMITMENTS

Encumbrances—Encumbrances are commitments related to unperformed (executory) contracts for goods or services (i.e., purchase orders, contracts, and commitments). Encumbrance accounting is utilized to the extent necessary to assure effective budgetary control and accountability and to facilitate effective cash planning and control. While all appropriations and encumbrances lapse at year end, valid outstanding encumbrances (those for which performance under the executory contract is expended in the next year) are re-appropriated and become part of the subsequent year's budget pursuant to state regulations.

Significant encumbrances are amounts encumbered in excess of \$20,000. As of June 30, 2018, the District had two significant encumbrances in the amounts of \$22,810 and \$36,367 for foster student services and a vehicle acquisition, respectively.

14. TAX ABATEMENTS

The District is subject to tax abatements granted by the Erie County Industrial Development Agency ("ECIDA"). These programs have the stated purpose of increasing business activity and employment in the region. Economic development agreements are entered into by the ECIDA and include the abatement of state, county, local and school district taxes, in addition to other assistance. In the case of the District, the abatements have resulted in reductions of property taxes, which the District administers as a temporary reduction in the assessed value of the property involved. The abatement agreements stipulate a percentage reduction of property taxes, which can be as much as 100 percent. Under the agreements entered into by ECIDA, the District collected \$601,864 during the 2017-2018 fiscal year in payments in lieu of taxes ("PILOT"), these collections were made in lieu of \$1,201,593 in property taxes.

15. CONTINGENCIES

Litigation—Various legal actions are pending against the District. The outcome of these matters is not presently determinable but, in the opinion of management, the ultimate liability will not have a material adverse effect on the financial condition or results of operation of the District.

Grants—In the normal course of business, the District receives grant funds from various Federal and State agencies. These grant programs are subject to audit by agents of the granting authority, the purpose of which is to ensure compliance with conditions precedent to the granting of funds. Any disallowed expenditures resulting from such audits could become a liability of the governmental funds. While the amount of expenditures, if any, which may be disallowed cannot be determined at this time, management expects any amounts to be immaterial.

Other—The District is involved in litigation in the ordinary course of its operations. The District believes that its ultimate liability, if any, in connection with these matters will not have a material effect on the District's financial condition or results of operations.

16. SUBSEQUENT EVENTS

On August 23, 2018, the District entered into a \$5,125,922 energy performance contract for leasing various equipment. Principal and interest payments will be made semiannually with the final payment due on October 15, 2033. The interest rate of the energy performance contract approximates 1.73%.

Management has evaluated subsequent events through October 9, 2018, which is the date the financial statements are available for issuance, and have determined, except as disclosed above, there are no subsequent events that require disclosure under generally accepted accounting principles.

* * * *



REQUIRED SUPPLEMENTARY INFORMATION



WEST SENECA CENTRAL SCHOOL DISTRICT, NEW YORK Schedule of the District's Proportionate Share of the Net Pension Liability (Asset)—Teachers' Retirement System Last Five Fiscal Years*

	Year Ended June 30,					
	2018	2017	2016	2015	2014	
Measurement date	June 30, 2017	June 30, 2016	June 30, 2015	June 30, 2014	June 30, 2013	
District's proportion of the net pension liability (asset)	0.287648%	0.289726%	0.302614%	0.297924%	0.299473%	
District's proportionate share of the net pension liability (asset)	\$ (2,186,411)	\$ 3,103,090	\$ (31,431,967)	\$ (33,186,919)	\$ (1,971,289)	
District's covered-employee payroll	\$ 45,899,846	\$ 44,963,272	\$ 44,129,885	\$ 44,354,484	\$ 44,129,885	
District's proportionate share of the net pension liability (asset) as a percentage of its covered-employee payroll	(4.8%)	6.9%	(71.2%)	(74.8%)	(4.5%)	
Plan fiduciary net position as a percentage of the total pension liability	100.7%	99.0%	110.5%	111.5%	100.7%	

^{*}Information prior to the year ended June 30, 2014 is not available.

Schedule of the District's Contributions— Teachers' Retirement System Last Five Fiscal Years*

	Year Ended June 30,						
	2018	2017	2016	2015	2014		
Contractually required contribution	\$ 5,342,296	\$ 5,928,240	\$ 7,968,569	\$ 7,151,311	\$ 5,193,764		
Contributions in relation to the contractually required contribution	(5,342,296)	(5,928,240)	(6,423,036)	(6,218,340)	(5,193,764)		
Contribution deficiency (excess)	\$ -	\$ -	\$ 1,545,533	\$ 932,971	\$ -		
District's covered-employee payroll	\$ 47,533,031	\$ 45,899,846	\$ 44,963,272	\$ 44,129,885	\$ 44,354,484		
Contributions as a percentage of covered-employee payroll	11.2%	12.9%	17.7%	16.2%	11.7%		

^{*}Information prior to the year ended June 30, 2014 is not available.

Schedule of the District's Proportionate Share of the Net Pension Liability— Employees' Retirement System Last Five Fiscal Years*

	Year Ended June 30,									
		2018	2017		2016		2015		2014	
Measurement date	M	arch 31, 2018	M	farch 31, 2017	M	farch 31, 2016	M	arch 31, 2015	M	arch 31, 2014
District's proportion of the net pension liability		0.0490672%		0.0502772%		0.0504105%		0.0494025%		0.0494025%
District's proportionate share of the net pension liability	\$	1,583,616	\$	4,724,162	\$	8,091,025	\$	1,668,936	\$	2,232,428
District's covered-employee payroll	\$	16,164,644	\$	15,348,211	\$	14,951,207	\$	14,681,428	\$	14,813,250
District's proportionate share of the net pension liability as a percentage of its covered-employee payroll		9.8%		30.8%		54.1%		11.4%		15.1%
Plan fiduciary net position as a percentage of the total pension liability		98.2%		94.7%		90.7%		97.9%		97.2%

^{*}Information prior to the year ended June 30, 2014 is not available.

WEST SENECA CENTRAL SCHOOL DISTRICT, NEW YORK Schedule of the District's Contributions—

Schedule of the District's Contributions— Employees' Retirement System Last Five Fiscal Years*

	Year Ended June 30,						
	2018	2017	2016	2015	2014		
Contractually required contribution	\$ 2,737,986	\$ 2,679,908	\$ 2,846,928	\$ 2,254,988	\$ 3,089,461		
Contributions in relation to the contractually required contribution	(2,737,986)	(2,449,944)	(2,662,981)	(1,657,727)	(1,925,026)		
Contribution deficiency (excess)	\$ -	\$ 229,964	\$ 183,947	\$ 597,261	\$ 1,164,435		
District's covered-employee payroll	\$ 16,478,986	\$ 16,098,388	\$ 14,999,504	\$ 14,792,089	\$ 14,401,782		
Contributions as a percentage of covered-employee payroll	16.6%	16.6%	19.0%	15.2%	21.5%		

^{*}Information prior to the year ended June 30, 2014 is not available.

Schedule of Revenues, Expenditures, and Changes in Fund Balance—Budget (Non-GAAP Basis) and Actual—General Fund Year Ended June 30, 2018

	Budgeted	l Amounts		Variance with		
	Original	Final	Actual	Final Budget		
REVENUES						
Local sources:						
Real property taxes	\$ 49,079,144	\$ 49,473,437	\$ 49,549,187	\$ 75,750		
Real property tax items	11,276,813	10,882,520	11,011,376	128,856		
Non-property tax items	7,275,000	7,275,000	7,538,584	263,584		
Charges for services	850,000	850,000	1,178,123	328,123		
Use of money and property	278,986	278,986	410,817	131,831		
Sale of property and						
compensation for loss	-	-	4,370	4,370		
Miscellaneous	320,422	320,422	416,420	95,998		
State sources:						
Basic formula	25,197,610	25,084,405	24,801,597	(282,808)		
Lottery aid	8,345,000	8,345,000	8,418,325	73,325		
Excess cost aid	10,516,916	10,516,916	10,453,408	(63,508)		
BOCES aid	1,921,454	1,921,454	1,910,558	(10,896)		
Tuition and transportation	800,000	800,000	654,851	(145,149)		
Textbook aid	419,284	419,284	420,719	1,435		
Computer software	105,085	218,290	218,740	450		
Library / loan program	43,844	43,844	41,942	(1,902)		
State emergency management agency	24,500	24,500	97,427	72,927		
Federal sources:						
Medicaid assistance	350,000	350,000	1,055,586	705,586		
Total revenues	116,804,058	116,804,058	118,182,030	1,377,972		
OTHER FINANCING SOURCES						
Appropriated reserves		577,093		_		
Total other financing sources		577,093	-			
Total revenues and other financing sources	116,804,058	117,381,151	118,182,030	1,377,972		

(continued)

Schedule of Revenues, Expenditures, and Changes in Fund Balance—Budget (Non-GAAP Basis) and Actual—General Fund Year Ended June 30, 2018

(concluded)

	 Budgeted Amounts					Variance with			
	Original		Final		Actual	Enc	umbrances	Fin	nal Budget
EXPENDITURES									
General support:									
Board of Education	\$ 148,189	\$	155,911	\$	98,625	\$	-	\$	57,286
Central administration	286,573		254,573		244,210		-		10,363
Finance	1,226,694		1,153,930		1,029,871		-		124,059
Staff	711,518		678,350		551,770		-		126,580
Central services	8,434,349		8,752,452		7,886,483		36,367		829,602
Special items	1,341,127		1,331,127		1,135,051		-		196,076
Instruction:									
Instruction, administration									
and improvement	4,858,283		4,681,894		4,474,232		5,818		201,844
Teaching—regular school	34,751,692		34,631,675		34,435,625		4,749		191,301
Programs for pupils with									
handicapping conditions	14,411,738		15,556,043		14,865,987		39,110		650,946
Occupational education	1,942,930		1,991,618		1,961,969		-		29,649
Teaching—special schools	707,525		716,541		594,294		-		122,247
Instructional media	4,054,396		4,085,329		3,675,489		244		409,596
Pupil services	5,420,380		5,413,794		5,232,104		269		181,421
Pupil transportation	5,838,993		6,454,912		5,922,490		-		532,422
Employee benefits	26,355,432		25,208,763		23,914,179		-		1,294,584
Debt service	 5,872,889		5,872,889		5,832,888		-		40,001
Total expenditures/encumbrances	116,362,708		116,939,801		111,855,267		86,557		4,997,977
OTHER FINANCING USES									
Transfers out	 550,000		550,000		521,899				28,101
Total expenditures/encumbrances									
and other financing uses	 116,912,708		117,489,801	_	112,377,166		86,557		5,026,078
Net change in fund balance*	(108,650)		(108,650)		5,804,864				
Fund balance—beginning	 15,268,608		15,268,608		15,268,608				
Fund balance—ending	\$ 15,159,958	\$	15,159,958	\$	21,073,472				

^{*} The net change in fund balance was included as an appropriation (i.e., spenddown) of fund balance and re-appropriation of prior year encumbrances

The note to the required supplementary information is an integral part of this schedule.



Note to the Required Supplementary Information Year Ended June 30, 2018

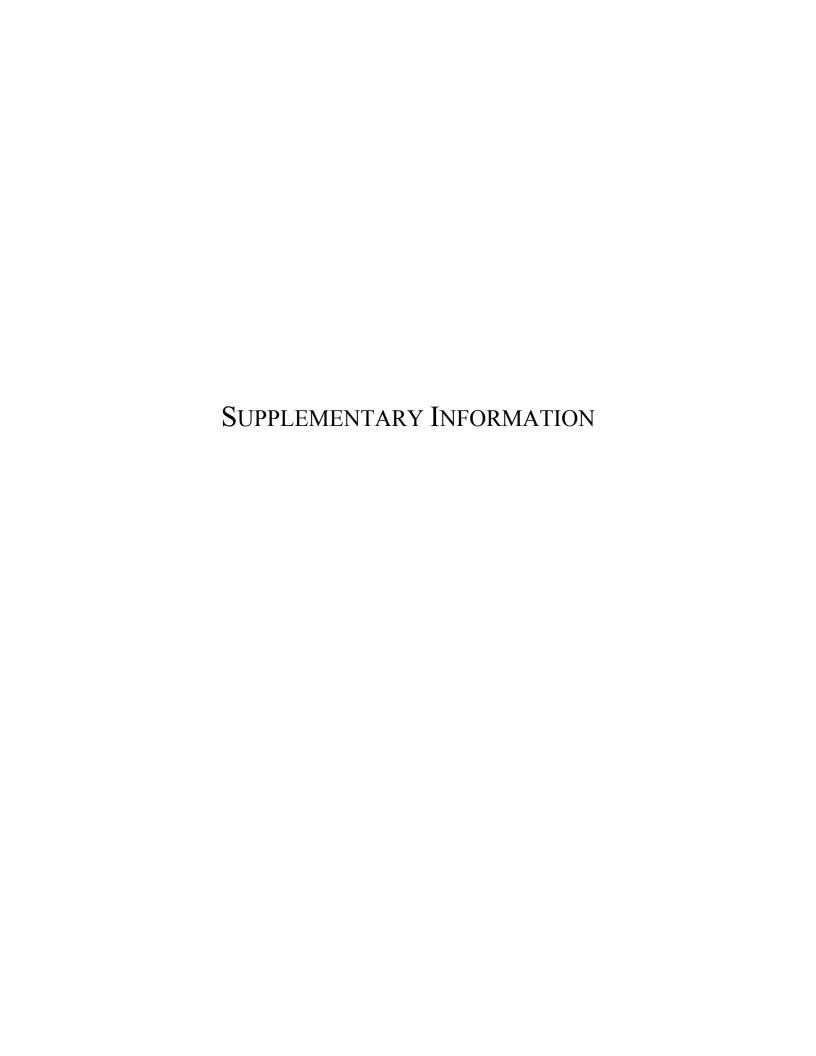
1. BUDGETARY INFORMATION

Budgetary Basis of Accounting—An annual budget is adopted on a basis consistent with generally accepted accounting principles in the United States of America for the General Fund. The Capital Projects Fund is appropriated on a project-length basis. No formal annual budget is adopted for the Debt Service, Special Aid and School Lunch Funds. Appropriation limits, where applicable, for the Debt Service Fund and Special Aid Fund are maintained based on debt schedules, individual grants and donations or fundraising revenues accepted by the Board of Education. The periods of such grants may vary from the District's fiscal year. A budget is maintained for the School Lunch Fund as a management tool for internal control purposes.

The appropriated budget is prepared by fund, function, and department. The District's department heads may make transfers of appropriations within a department. Transfers of appropriations, exceeding \$10,000, between departments require the approval of the Board. The legal level of budgetary control (i.e., the level at which expenditures may not legally exceed appropriations) is the departmental level.

Appropriations in all budgeted funds lapse at the end of the fiscal year even if they have related encumbrances. Encumbrances are commitments related to unperformed (executory) contracts for goods or services (i.e., purchase orders, contracts, and commitments). Encumbrance accounting is utilized to the extent necessary to assure effective budgetary control and accountability and to facilitate effective cash planning and control. While all appropriations and encumbrances lapse at year end, valid outstanding encumbrances (those for which performance under the executory contract is expended in the next year) are re-appropriated and become part of the subsequent year's budget pursuant to state regulations.





Schedule of Change from Adopted Budget to Final Budget and the Real Property Tax Limit—General Fund Year Ended June 30, 2018

Change from Adopted Budget to Final Budget			
Adopted budget, 2017-2018			\$ 116,804,058
Add: Prior year's encumbrances			 108,650
Original budget, 2017-2018			116,912,708
Voter approved purchase of buses			 577,093
Final budget, 2017-2018			\$ 117,489,801
Section 1318 of Real Property Tax Law Limit Calculation			
2018-2019 voter approved expenditure budget Maximum allowed (4% of 2018-2019 budget)	\$	120,816,624	\$ 4,832,665
General Fund Fund Balance Subject to Section 1318 of Real Property Tax Law*:			
Unrestricted fund balance:			
Assigned fund balance	\$	1,816,326	
Unassigned fund balance		4,832,685	
Total unrestricted fund balance			6,649,011
Less:			
Appropriated fund balance	\$	1,729,769	
Encumbrances included in assigned fund balance		86,557	
Total adjustments			 1,816,326
General Fund Fund Balance Subject to Section 1318 of Real Property Tax Lav	N		\$ 4,832,685
Actual percentage			4.0%

^{*} Per Office of the State Comptroller's "Fund Balance Reporting and Governmental Fund Type Definitions", updated April 2011 (originally issued November 2010), the portion of General Fund fund balance subject to Section 1318 of the Real Property Tax Law is: unrestricted fund balance (i.e., the total of the committed, assigned, and unassigned classifications), minus appropriated fund balance, amounts reserved for insurance recovery, amounts reserved for tax reduction, and encumbrances included in committed and assigned fund balance.

WEST SENECA CENTRAL SCHOOL DISTRICT, NEW YORK Schedule of Capital Project Expenditures Year Ended June 30, 2018

		Expenditures				
Project Title	Original Appropriation	Revised Appropriation	Prior Years	Current Year	Total	Unexpended Balance
East Middle						
School-2017	\$ 100,000	\$ 100,000	\$ -	\$ 99,996	\$ 99,996	\$ 4
Total	\$ 100,000	\$ 100,000	\$ -	\$ 99,996	\$ 99,996	\$ 4

Net Investment in Capital Assets June 30, 2018

Capital assets, net of accumulated depreciation	\$ 77,209,948
---	---------------

Add:

Deferred loss on refunding 203,569

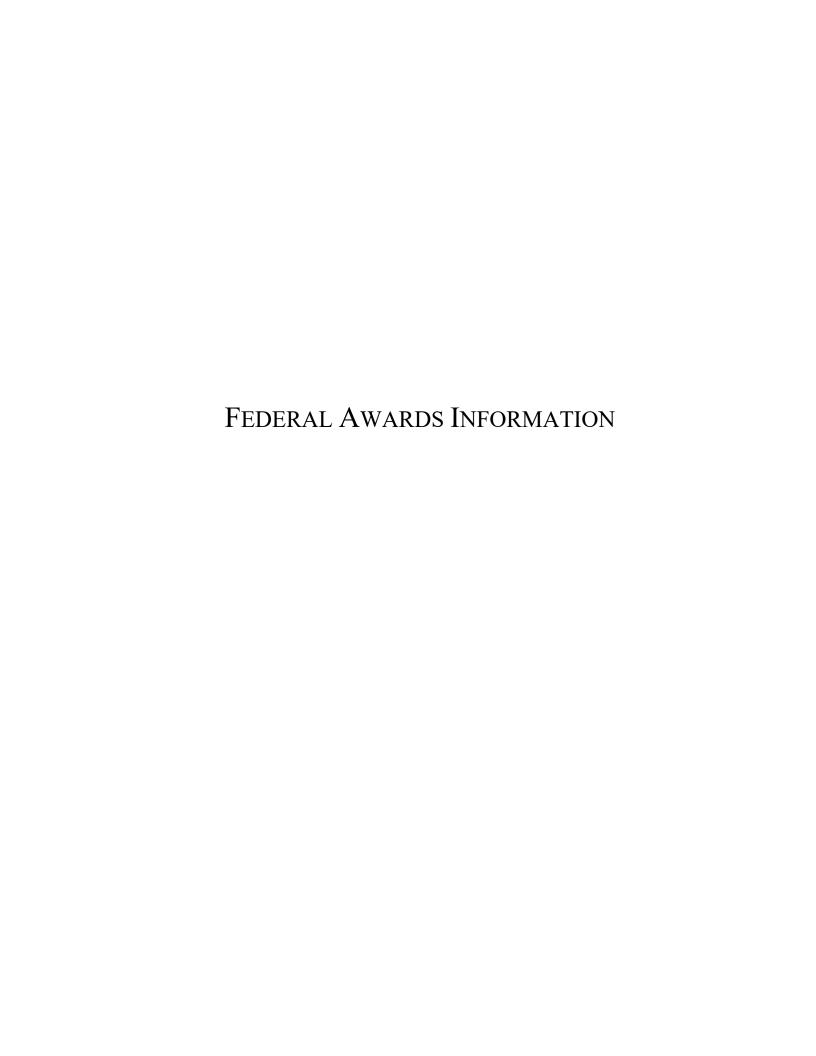
Deduct:

Serial bonds \$ (25,200,000) Premium on bonds payable (1,965,362)

Energy performance contract _____(101,526) __(27,266,888)

Net investment in capital assets \$50,146,629





WEST SENECA CENTRAL SCHOOL DISTRICT, NEW YORK

Schedule of Expenditures of Federal Awards Year Ended June 30, 2018

Federal Grantor/Pass-through Grantor/Program or Cluster Title (1a)	Federal CFDA Number (1b)	Pass-through Entity's Identifying Number (1c)	Passed- Through to Subrecipients		Federal Expenditures (1d)	
U.S. DEPARTMENT OF AGRICULTURE						
Passed through New York State Department of Agriculture:						
Child Nutrition Cluster:						
School Breakfast Program	10.553	N/A	\$	-	\$	192,552
National School Lunch Program	10.555	N/A		_		975,296
Total Child Nutrition Cluster			-			1,167,848
TOTAL U.S. DEPARTMENT OF AGRICULTURE						1,167,848
U.S. DEPARTMENT OF EDUCATION Passed-through New York State Department of Education: Title I Grants to Local Educational Agencies Total Title I Grants to Local Educational Agencies	84.010	021-18-0855		<u>-</u>		954,153 954,153
Special Education Cluster:						
Special Education - Grants to States	84.027	032-18-0243		_		1,715,653
Special Education - Preschool Grants	84.173	033-18-0243		-		63,640
Total Special Education Cluster				-		1,779,293
Supporting Effective Instruction State Grant	84.367	147-18-0855		_		213,104
Supporting Effective Instruction State Grant	84.367	147-17-0855		-		13,045
Total Supporting Effective Instruction State Grants				-		226,149
English Language Acquisition Grants	84.365	149-17-0855		_		3,401
English Language Acquisition Grants	84.365	149-18-0855		-		11,241
English Language Acquisition Grants	84.365	152-17-0855				19,632
Total English Language Acquisition Grants				-		34,274
TOTAL U.S. DEPARTMENT OF EDUCATION						2,993,869
TOTAL EXPENDITURES OF FEDERAL AWARDS (1e)			\$		\$	4,161,717

The notes to the schedule of expenditures of federal awards is an integral part of this schedule.



WEST SENECA CENTRAL SCHOOL DISTRICT, NEW YORK

Notes to the Schedule of Expenditures of Federal Awards Year Ended June 30, 2018

1. BASIS OF PRESENTATION

The accompanying schedule of expenditures of federal awards (the "Schedule") includes the federal grant activity of the West Seneca Central School District, New York (the "District") under programs of federal government for the year ended June 30, 2018. The information in this Schedule is presented in accordance with the Title 2 U.S. Code of Federal Regulations ("CFR") Part 200, *Uniform Administrative Requirements, Cost Principles, and Audit Requirements for Federal Awards* ("Uniform Guidance"). Because the Schedule presents only a selected portion of the operations of the District, it is not intended to and does not present the financial position, changes in net position or cash flows of the District. The following notes were identified on the schedule:

- (a) Includes all federal award programs of the West Seneca Central School District, New York.
- (b) Source: Catalog of Federal Domestic Assistance.
- (c) Pass-through entity identifying numbers are presented where available.
- (d) Prepared under accounting principles generally accepted in the United States of America and includes all federal award programs.
- (e) Total federal expenditures for the District's 2017-2018 fiscal year is reconciled to Federal sources as reported in the basic financial statements as follows

Balance per schedule of expenditures of federal awards	\$ 4,161,717
Medicaid reimbursement	1,055,586
Total Federal Sources per financial statements	\$ 5,217,303

2. SUMMARY OF SIGNIFICANT ACCOUNTING POLICIES

Expenditures reported on the Schedule are reported on the modified accrual basis of accounting. Such expenditures are recognized following the cost principles contained in the Uniform Guidance, wherein certain types of expenditures are not allowable or are limited as to reimbursement. Pass-through entity identifying numbers are presented where available. The District has not elected to use the 10 percent de minimus indirect cost rate as allowed under the Uniform Guidance.

3. NON-MONETARY FEDERAL PROGRAM

The District is the recipient of a federal award program that does not result in cash receipts or disbursements termed a "non-monetary program." During the year ended June 30, 2018, the District used \$123,238 worth of commodities.



Drescher & Malecki LLP

3083 William Street, Suite 5 Buffalo, New York 14227 Telephone: 716.565.2299

Fax: 716.565.2201

Drescher & Malecki

Certified Public Accountants

INDEPENDENT AUDITORS' REPORT ON INTERNAL CONTROL OVER FINANCIAL REPORTING AND ON COMPLIANCE AND OTHER MATTERS BASED ON AN AUDIT OF FINANCIAL STATEMENTS PERFORMED IN ACCORDANCE WITH GOVERNMENT AUDITING STANDARDS

The Board of Education West Seneca Central School District, New York

We have audited, in accordance with the auditing standards generally accepted in the United States of America and the standards applicable to financial audits contained in *Government Auditing Standards* issued by the Comptroller General of the United States, the financial statements of the governmental activities, each major fund, and the aggregate remaining fund information of the West Seneca Central School District, New York (the "District") as of and for the year ended June 30, 2018, and the related notes to the financial statements, which collectively comprise the District's basic financial statements, and have issued our report thereon dated October 9, 2018.

Internal Control Over Financial Reporting

In planning and performing our audit of the financial statements, we considered the District's internal control over financial reporting ("internal control") to determine the audit procedures that are appropriate in the circumstances for the purpose of expressing our opinions on the financial statements, but not for the purpose of expressing an opinion on the effectiveness of the District's internal control. Accordingly, we do not express an opinion on the effectiveness of the District's internal control.

A *deficiency in internal control* exists when the design or operation of a control does not allow management or employees in the normal course of performing their assigned functions, to prevent, or detect and correct, misstatements on a timely basis. A *material weakness* is a deficiency, or a combination of deficiencies, in internal control, such that there is a reasonable possibility that a material misstatement of the entity's financial statements will not be prevented, or detected and corrected on a timely basis. A *significant deficiency* is a deficiency, or a combination of deficiencies, in internal control that is less severe than a material weakness, yet important enough to merit attention by those charged with governance.

Our consideration of internal control over financial reporting was for the limited purpose described in the first paragraph of this section and was not designed to identify all deficiencies in internal control over financial reporting that might be material weaknesses or significant deficiencies. Given these limitations, during our audit we did not identify any deficiencies in internal control over financial reporting that we consider to be material weaknesses. However, material weaknesses may exist that have not been identified.

Compliance and Other Matters

As part of obtaining reasonable assurance about whether the District's financial statements are free from material misstatement, we performed tests of its compliance with certain provisions of laws, regulations, contracts, and grant agreements, noncompliance with which could have a direct and material effect on the determination of financial statement amounts. However, providing an opinion on compliance with those provisions was not an objective of our audit, and accordingly, we do not express such an opinion. The results of our tests disclosed no instances of noncompliance or other matters that are required to be reported under *Government Auditing Standards*.

Purpose of this Report

The purpose of this report is solely to describe the scope of our testing of internal control and compliance and the results of that testing, and not to provide an opinion on the effectiveness of the entity's internal control or on compliance. This report is an integral part of an audit performed in accordance with *Government Auditing Standards* in considering the entity's internal control and compliance. Accordingly, this communication is not suitable for any other purpose.

Drescher & Malecki LLP

October 9, 2018

Drescher & Malecki LLP

3083 William Street, Suite 5 Buffalo, New York 14227 Telephone: 716.565.2299

Fax: 716.565.2201



Certified Public Accountants

INDEPENDENT AUDITORS' REPORT ON COMPLIANCE FOR EACH MAJOR FEDERAL PROGRAM AND REPORT ON INTERNAL CONTROL OVER COMPLIANCE IN ACCORDANCE WITH UNIFORM GUIDANCE

The Board of Education
West Seneca Central School District, New York

Report on Compliance for Each Major Federal Program

We have audited the West Seneca Central School District, New York's (the "District") compliance with the types of compliance requirements described in the U.S. *Office of Management and Budget* ("OMB") Compliance Supplement that could have a direct and material effect on each of the District's major federal programs for the year ended June 30, 2018. The District's major federal programs are identified in the summary of auditors' results section of the accompanying schedule of findings and questioned costs.

Management's Responsibility

Management is responsible for compliance with the federal statutes, regulations, and terms and conditions of its federal programs applicable to its federal programs.

Auditor's Responsibility

Our responsibility is to express an opinion on compliance for each of the District's major federal programs based on our audit of the types of compliance requirements referred to above. We conducted our audit of compliance in accordance with auditing standards generally accepted in the United States of America; the standards applicable to financial audits contained in *Government Auditing Standards*, issued by the Comptroller General of the United States; and the audit requirements of Title 2 U.S. Code of Federal Regulations ("CFR") Part 200, *Uniform Administrative Requirements, Cost Principles, and Audit Requirements for Federal Awards* ("Uniform Guidance"). Those standards and the Uniform Guidance require that we plan and perform the audit to obtain reasonable assurance about whether noncompliance with the types of compliance requirements referred to above that could have a direct and material effect on a major federal program occurred. An audit includes examining, on a test basis, evidence about the District's compliance with those requirements and performing such other procedures as we considered necessary in the circumstances.

We believe that our audit provides a reasonable basis for our opinion on compliance for each major federal program. However, our audit does not provide a legal determination of the District's compliance.

Opinion on Each Major Federal Program

In our opinion, the District complied, in all material respects, with the types of compliance requirements referred to above that could have a direct and material effect on each of its major federal programs for the year ended June 30, 2018.

Report on Internal Control Over Compliance

Management of the District is responsible for establishing and maintaining effective internal control over compliance with the types of compliance requirements referred to above. In planning and performing our audit of compliance, we considered the District's internal control over compliance with the types of requirements that could have a direct and material effect on each major federal program as a basis for designing auditing procedures that are appropriate in the circumstances for the purpose of expressing an opinion on compliance for each major federal program and to test and report on internal control over compliance in accordance with the Uniform Guidance, but not for the purpose of expressing an opinion on the effectiveness of internal control over compliance. Accordingly, we do not express an opinion on the effectiveness of the District's internal control over compliance.

A deficiency in internal control over compliance exists when the design or operation of a control over compliance does not allow management or employees, in the normal course of performing their assigned functions, to prevent, or detect and correct noncompliance with a type of compliance requirement of a federal program on a timely basis. A material weakness in internal control over compliance is a deficiency, or combination of deficiencies, in internal control over compliance with a type of compliance requirement of a federal program will not be prevented, or detected and corrected, on a timely basis. A significant deficiency in internal control over compliance is a deficiency, or combination of deficiencies, in internal control over compliance with a type of compliance requirement of a federal program that is less severe than a material weakness in internal control over compliance, yet important enough to merit attention by those charged with governance.

Our consideration of internal control over compliance was for the limited purpose described in the first paragraph of this section and was not designed to identify all deficiencies in internal control over compliance that might be material weaknesses or significant deficiencies. We did not identify any deficiencies in internal control over compliance that we consider to be material weaknesses. However, material weaknesses may exist that have not been identified.

The purpose of this report on internal control over compliance is solely to describe the scope of our testing of internal control over compliance and the results of that testing based on the requirements of the Uniform Guidance. Accordingly, this report is not suitable for any other purpose.

Dreacher & Malecki LLP October 9, 2018

WEST SENECA CENTRAL SCHOOL DISTRICT, NEW YORK Schedule of Findings and Questioned Costs

Year Ended June 30, 2018

SUMMARY OF AUDITORS' RESULTS Section I.

Financial Statements:			
Type of report the auditor issued:			Unmodified
Internal control over financial repor	ting:		
Material weakness(es) identified	?	Yes	No
Significant deficiency(ies) identif	ĭed?	Yes	None reported
Noncompliance material to the final	Yes		
Federal Awards:			
Internal control over major federal	programs:		
Material weakness(es) identified	?	Yes	No
Significant deficiency(ies) identif	ïed?	Yes	None reported
Type of auditors' report issued on o	compliance for major federal programs:		Unmodified
Any audit findings disclosed that in accordance with 2 CFR 200.5		Yes	No
Identification of major federal pr	rograms:		
CFDA Number(s)	Name of Federal Program or Cluster		
84.027 84.173	Special Education Cluster: Special Education—Grants to State Special Education—Preschool Gran		
Dollar threshold used to distingu	ish between Type A and Type B program	ns?	\$ 750,000
Auditee qualified as low-risk aud	litee?	✓ Yes	No

WEST SENECA CENTRAL SCHOOL DISTRICT, NEW YORK Schedule of Findings and Questioned Costs

Year Ended June 30, 2018

Section II. FINANCIAL STATEMENT FINDINGS

No findings noted.

FEDERAL AWARD FINDINGS AND QUESTIONED COSTS Section III.

No findings noted.

WEST SENECA CENTRAL SCHOOL DISTRICT, NEW YORK Summary Schedule of Prior Audit Findings and Corrective Action Plan Year Ended June 30, 2018

(Follow-up of June 30, 2017 Findings)

No findings were reported.

